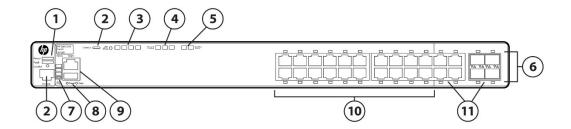
# **Overview**

# **Aruba 2920 Switch Series**

# **Models**

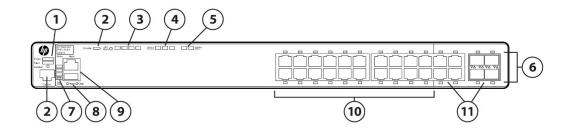
Aruba 2920 24G Switch	J9726A
Aruba 2920 24G POE+ Switch	J9727A
Aruba 2920 48G Switch	J9728A
Aruba 2920 48G POE+ Switch	J9729A
Aruba 2920-48G-POE+ 740W Switch	J9836A



# Aruba 2920 24G Switch

- 1. Power, Fault, and Locator LEDs
- 2. Console ports
- 3. LED Mode button and indicator LEDs
- 4. Status LEDs for components on the back of the switch
- 5. Stacking status LEDs
- 6. Switch port LEDs

- 7. PoE, Tmp (Temperature), Test, Fan, and Aux (Auxiliary) port status LED
- 8. Reset and Clear buttons
- 9. Aux port and Out-of-Band Management port
- 10. 10/100/1000BASE-T PoE+ RJ-45 ports
- 11. Dual-Personality (10/100/1000BASE-T or SFP) ports



# Aruba 2920 24G POE+ Switch

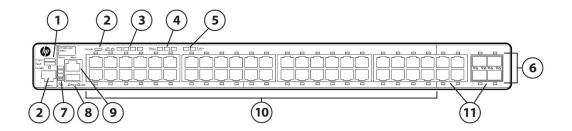
- 1. Power, Fault, and Locator LEDs
- 2. Console ports
- LED Mode button and indicator LEDs.
- 4. Status LEDs for components on the back of the switch
- 5. Stacking status LEDs

- 7. PoE, Tmp (Temperature), Test, Fan, and Aux (Auxiliary) port status LED
- 8. Reset and Clear buttons
- 9. Aux port and Out-of-Band Management port
- 10. 10/100/1000BASE-T PoE+ RJ-45 ports
- 11. Dual-Personality (10/100/1000BASE-T or SFP) ports



# **Overview**

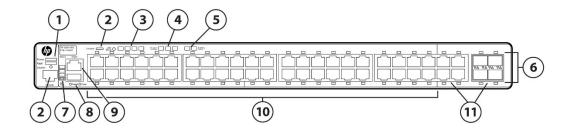
6. Switch port LEDs



# Aruba 2920 48G Switch

- 1. Power, Fault, and Locator LEDs
- 2. Console ports
- 3. LED Mode button and indicator LEDs
- 4. Status LEDs for components on the back of the switch
- 5. Stacking status LEDs
- 6. Switch port LEDs

- 7. PoE, Tmp (Temperature), Test, Fan, and Aux (Auxiliary) port status LED
- 8. Reset and Clear buttons
- 9. Aux port and Out-of-Band Management port
- 10. 10/100/1000BASE-T PoE+ RJ-45 ports
- 11. Dual-Personality (10/100/1000BASE-T or SFP) ports

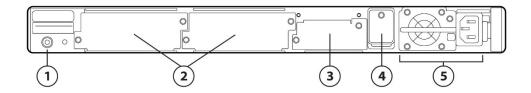


# Aruba 2920 48G POE+ Switch Aruba 2920-48G-POE+ 740W Switch

- 1. Power, Fault, and Locator LEDs
- 2. Console ports
- 3. LED Mode button and indicator LEDs
- 4. Status LEDs for components on the back of the switch
- 5. Stacking status LEDs
- 6. Switch port LEDs

- 7. PoE, Tmp (Temperature), Test, Fan, and Aux (Auxiliary) port status LED
- 8. Reset and Clear buttons
- 9. Aux port and Out-of-Band Management port
- 10. 10/100/1000BASE-T PoE+ RJ-45 ports
- 11. Dual-Personality (10/100/1000BASE-T or SFP) ports

# **Overview**



#### Aruba 2920 Switch Series Rear (All)

- 1. Grounding lug mounting hole
- 2. 10G Expansion Module slots
- 3. Stacking Module Slot

- 4. XPS Connector
- 5. Power Supply and AC power connector

# **Key Features**

- Aruba Layer 3 switch series with stacking, static & RIP routing, IPv6, ACLs, and sFlow.
- Advanced security and network management tools with Aruba ClearPass Policy Manager and Aruba AirWave
- Modular 10GbE uplinks (SFP+ and 10GBASE-T) and upgradeable power supplies for up to 1440W PoE+
- Simple deployment with Zero Touch Provisioning and cloud-based Aruba Central support
- Ready for the software-defined network with REST APIs and OpenFlow support

# **Product overview**

The Aruba 2920 Switch Series provides security, scalability, and ease of use for enterprise edge, SMB and branch office networks. A powerful ProVision ASIC delivers low latency, more packet buffering, and adaptive power consumption. This Basic Layer 3 switch series supports modular stacking, 10GbE, PoE+, static and RIP routing, Access OSPF routing, Tunneled node, ACLs, sFlow, and IPv6. The 2920 delivers a consistent wired/wireless user experience with advanced security and network management tools with Aruba ClearPass Policy Manager and Aruba AirWave. With support from Aruba Central, you can quickly set up remote branch sites with little or no IT support.

The Aruba 2920 Switch Series provides cost-effective pay as you grow modular stacking with a 2-port stacking module, support for up to four 10GBASE-T (or SFP+) uplinks and upgradeable power supplies so your network can quickly scale when needed. The robust Layer 3 feature set requires no licensing and includes a limited lifetime warranty.

# **Features and Benefits**

# Software-defined networks

• Multiple programmatic interfaces supported

Supports REST APIs, Openflow 1.0 and 1.3, and more, to enable automation of network operations, monitoring, and troubleshooting.

# **Unified Wired and Wireless**

 ClearPass Policy Manager support unified wired and wireless policies using Aruba ClearPass Policy Manager

• Switch auto-configuration

automatically configures switch for different settings such as VLAN, CoS, PoE max power, and PoE priority when an Aruba access point is detected

# **Overview**

#### User role

defines a set of switch-based policies in areas such as security, authentication, and QoS. A user role can be assigned to a group of users or devices, using switch configuration or ClearPass

#### Per-port tunneled node

provides a secured tunnel to transport network traffic on a per-port basis to an Aruba Controller. Authentication and network policies will be applied and enforced at the Controller

# • Static IP Visibility

provides a way for ClearPass to do accounting for clients with static IP address

#### Tunnel Node

provides a secure tunnel that transports network traffic on a per-port basis to an Aruba controller.

# **Quality of Service (QoS)**

# Traffic prioritization (IEEE 802.1p)

allows real-time traffic classification into eight priority levels mapped to eight queues

#### Layer 4 prioritization

enables prioritization based on TCP/UDP port numbers

## • Class of Service (CoS)

sets the IEEE 802.1p priority tag based on IP address, IP Type of Service (ToS), Layer 3 protocol, TCP/UDP port number, source port, and DiffServ

# Rate limiting

sets per-port ingress enforced maximums and per-port, per-queue minimums

# Large buffers

provide graceful congestion management

# Connectivity

# Flexible 10 Gb/s Ethernet connectivity

up to four optional 10 Gigabit ports (SFP+ and/or 10GBASE-T)

# Optional two-port stacking module with up to 40 Gb/s per port

allows stacking of up to four switch units into a single virtual device

#### Auto-MDIX

provides automatic adjustments for straight-through or crossover cables on all 10/100 and 10/100/1000 ports

#### IEEE 802.3at Power over Ethernet (PoE+)

provide up to 30 W per port that allows support of the latest PoE+-capable devices such as IP phones, wireless access points, and security cameras, as well as any IEEE 802.3af-compliant end device; eliminates the cost of additional electrical cabling and circuits that would otherwise be necessary in IP phone and WLAN deployments

# Pre-standard PoE support

detects and provides power to pre-standard PoE devices

# • Dual-personality functionality

includes four 10/100/1000 ports or SFP slots for optional fiber connectivity such as Gigabit-SX, -LX, and -LH, or 100-FX

# IPv6

#### IPv6 host

enables switches to be managed in an IPv6 network

# Dual stack (IPv4 and IPv6)

transitions from IPv4 to IPv6, supporting connectivity for both protocols

#### MLD snooping

forwards IPv6 multicast traffic to the appropriate interface

#### IPv6 ACL/QoS

supports ACL and QoS for IPv6 network traffic

# - IPv6 routing

supports static and RIPng protocols

#### Overview

Security

provides RA guard, DHCPv6 protection, dynamic IPv6 lockdown, and ND snooping

#### **Performance**

- Energy-efficient design
  - 80 PLUS Silver Certified power supply:

increases power efficiency and savings

Energy-efficient Ethernet (EEE) support

reduces power consumption in accordance with IEEE 802.3az

ProVision ASIC architecture

designed with a ProVision ASIC for very low latency, increased packet buffering, and adaptive power consumption

• Selectable queue configurations

allows for increased performance by selecting the number of queues and associated memory buffering that best meet the requirements of the network applications

# Convergence

IP multicast snooping and data-driven IGMP

automatically prevent flooding of IP multicast traffic

LLDP-MED (Media Endpoint Discovery)

defines a standard extension of LLDP that stores values for parameters such as QoS and VLAN to configure automatically network devices such as IP phones

• IEEE 802.1AB Link Layer Discovery Protocol (LLDP)

is an automated device discovery protocol that provides easy mapping of network management applications

PoE and PoE+ allocations

support multiple methods (automatic, IEEE 802.3at dynamic, LLDP-MED fine grain, IEEE 802.3af device class, or user specified) to allocate and manage PoE/PoE+ power for more efficient energy savings

• Local MAC Authentication

assigns attributes such as VLAN and QoS using locally configured profile that can be a list of MAC prefixes

# Resiliency and high availability

• IEEE 802.1s Multiple Spanning Tree

provides high link availability in multiple VLAN environments by allowing multiple spanning trees; provides legacy support for IEEE 802.1d and IEEE 802.1w

• IEEE 802.3ad link-aggregation-control protocol (LACP) and HPE port trunking

support up to 60 static, dynamic, or distributed trunks active across a stack, with each trunk having up to eight links (ports) per static trunk; support trunking across stack members

Ring and chain stacking topology

allows failure of a link or switch in the ring of stacked switches, while the remaining connected switches continue operation

SmartLink

provides easy-to-configure link redundancy of active and standby links

# Management

SNMPv1, v2, and v3

provide complete support of SNMP; provide full support of industry-standard Management Information Base (MIB) plus private extensions; SNMPv3 supports increased security using encryption

Out-of-band Ethernet management port

enables management of a separate physical management network, keeping management traffic segmented from network data traffic

#### Overview

# • Zero-Touch ProVisioning (ZTP)

simplifies installation of the switch infrastructure using the Aruba Activate-based or a DHCP-based process with AirWave Network Management

#### • TR-069 support

enables zero-touch configuration for switches

# • Aruba Central support

cloud based management platform offers simple, secure, and cost effective way to manage switches

# • Flexible management with same hardware

supports both cloud-based Central and on-premise AirWave with the same hardware ensuring change management platform without ripping and replacing switching infrastructure

# Manageability

# Dual flash images

provides independent primary and secondary operating system files for backup while upgrading

#### Friendly port names

allow assignment of descriptive names to ports

#### Find-Fix-Inform

finds and fixes common network problems automatically, then informs administrator

# Multiple configuration files

allow multiple configuration files to be stored to a flash image

#### Software updates

free downloads from the Web

# RMON, XRMON, and sFlow

provide advanced monitoring and reporting capabilities for statistics, history, alarms, and events

#### Troubleshooting

ingress and egress port monitoring enable network problem solving

# • Uni-Directional Link Detection (UDLD)

monitors a link between two switches and blocks the ports on both ends of the link if the link goes down at any point between the two devices.

# Layer 2 switching

# • Jumbo packet support

improves the performance of large data transfers; supports frame size of up to 9220 bytes

# • IEEE 802.1v protocol VLANs

isolate select non-IPv4 protocols automatically into their own VLANs

# • Rapid Per-VLAN Spanning Tree (RPVST+)

allows each VLAN to build a separate spanning tree to improve link bandwidth usage; is compatible with PVST+

#### GVRP and MVRP

allows automatic learning and dynamic assignment of VLANs

#### VLAN support and tagging

supports IEEE 802.1Q (4,094 VLAN IDs) and 1022 VLANs simultaneously

# Layer 3 services

#### DHCP server

centralizes and reduces the cost of IPv4 address management

# Layer 3 routing

#### Static IP routing

provides manually configured routing; includes ECMP capability

# Overview

#### • 256 static and 2,048 RIP routes

facilitate segregation of user data without adding external hardware

#### Routing Information Protocol (RIP)

provides RIPv1, RIPv2, and RIPng routing

#### Access OSPF

provides OSPFv2 and OSPFv3 protocols for routing between access and the next layer on the LAN. Only one OSPF area and up to 8 interfaces are supported.

# Security

# Multiple user authentication methods

#### IEEE 802.1X

uses an IEEE 802.1X supplicant on the client in conjunction with a RADIUS server to authenticate in accordance with industry standards

#### Web-based authentication

provides a browser-based environment, similar to IEEE 802.1X, to authenticate clients that do not support the IEEE 802.1X supplicant

#### MAC-based authentication

authenticates the client with the RADIUS server based on the client's MAC address

# Authentication flexibility

# Multiple IEEE 802.1X users per port

provides authentication of multiple IEEE 802.1X users per port; prevents a user from "piggybacking" on another user's IEEE 802.1X authentication

# Concurrent IEEE 802.1X, Web, and MAC authentication schemes per port

switch port will accept up to 32 sessions of IEEE 802.1X, Web, and MAC authentications

#### Access control lists (ACLs)

provide IP Layer 3 filtering based on source/destination IP address/subnet and source/destination TCP/UDP port number

# Source-port filtering

allows only specified ports to communicate with each other

# RADIUS/TACACS+

eases switch management security administration by using a password authentication server

# • IEEE 802.1X, MAC or Web authentication

provides concurrent network access control and Web authentication of up to 24 clients per port

#### Secure shell

encrypts all transmitted data for secure remote CLI access over IP networks

# Secure Sockets Layer (SSL)

encrypts all HTTP traffic, allowing secure access to the browser-based management GUI in the switch

# Port security

allows access only to specified MAC addresses, which can be learned or specified by the administrator

#### MAC address lockout

prevents particular configured MAC addresses from connecting to the network

#### Secure FTF

allows secure file transfer to and from the switch; protects against unwanted file downloads or unauthorized copying of a switch configuration file

# Switch management logon security

helps secure switch CLI logon by optionally requiring either RADIUS or TACACS+ authentication

# Custom banner

displays security policy when users log in to the switch

# • STP BPDU port protection

blocks Bridge Protocol Data Units (BPDUs) on ports that do not require BPDUs, preventing forged BPDU attacks

# DHCP protection

blocks DHCP packets from unauthorized DHCP servers, preventing denial-of-service attacks

#### • Dynamic ARP protection

blocks ARP broadcasts from unauthorized hosts, preventing eavesdropping or theft of network data

# **Overview**

#### • STP Root Guard

protects the root bridge from malicious attacks or configuration mistakes

# Identity-driven ACL

enables implementation of a highly granular and flexible access security policy and VLAN assignment specific to each authenticated network user

# • Per-port broadcast throttling

configures broadcast control selectively on heavy traffic port uplinks

# Private VLAN

provides network security by restricting peer-to-peer communication to prevent a variety of malicious attacks; typically a switch port can only communicate with other ports in the same community and/or an uplink port, regardless of VLAN ID or destination MAC address

# Monitor and diagnostics

 Digital optical monitoring of SFP+ and 1000BASE-T transceivers allows detailed monitoring of the transceiver settings and parameters

# Warranty and support

# • Limited Lifetime Warranty

see <a href="http://www.hpe.com/networking/warrantysummary">http://www.hpe.com/networking/warrantysummary</a> for warranty and support information included with your product purchase.

# Software releases

to find software for your product, refer to <a href="http://www.hpe.com/networking/support">http://www.hpe.com/networking/support</a>; for details on the software releases available with your product purchase, refer to <a href="http://www.hpe.com/networking/warrantysummary">http://www.hpe.com/networking/warrantysummary</a>

# Configuration

# **Build To Order:**

BTO is a standalone unit with no integration. BTO products ship standalone are not part of a CTO or Rack-Shippable solution.

Aruba 2920 24G Switch J9726A See Configuration • 24 RJ-45 autosensing 10/100/1000 ports • 4 dual-personality ports **NOTE: 1, 2** • min=0 \ max=4 SFP Transceivers 1 - HPE X331 165W 100-240VAC to 12VDC PS included • 1U - Height PDU CABLE NA/MEX/TW/JPPDU CABLE NA/MEX/TW/JP J9726A#B2B • C15 PDU Jumper Cord (NA/MEX/TW/JP) PDU CABLE ROW J9726A#B2C • C15 PDU Jumper Cord (ROW) J9726A#B2E High Volt Switch to Wall Power Cord NEMA L6-20P Cord (NA/MEX/JP/TW) Aruba 2920 24G POE+ Switch J9727A See Configuration • 24 RJ-45 autosensing 10/100/1000 PoE+ ports • 4 dual-personality ports **NOTE: 1, 2**  min=0 \ max=4 SFP Transceivers 1 - HPE X332 575W 100-240VAC to 54VDC PS included 1U - Height PDU CABLE NA/MEX/TW/JPPDU CABLE NA/MEX/TW/JP J9727A#B2B • C15 PDU Jumper Cord (NA/MEX/TW/JP) PDU CABLE ROW J9727A#B2C • C15 PDU Jumper Cord (ROW) J9727A#B2E High Volt Switch to Wall Power Cord NEMA L6-20P Cord (NA/MEX/JP/TW)

# Aruba 2920 48G Switch

• 48 RJ-45 autosensing 10/100/1000 ports

• 4 dual-personality ports

J9728A See Configuration

**NOTE: 1, 2** 

# Configuration

- min=0 \ max=4 SFP Transceivers
- 1 HPE X331 165W 100-240VAC to 12VDC PS included
- 1U Height

PDU CABLE NA/MEX/TW/JPPDU CABLE NA/MEX/TW/JP

J9728A#B2B

• C15 PDU Jumper Cord (NA/MEX/TW/JP)

PDU CABLE ROW

J9728A#B2C

• C15 PDU Jumper Cord (ROW)

High Volt Switch to Wall Power Cord

J9728A#B2E

NEMA L6-20P Cord (NA/MEX/JP/TW)

Aruba 2920 48G POE+ Switch

J9729A See Configuration

**NOTE: 1, 2** 

- 48 RJ-45 autosensing 10/100/1000 PoE+ ports
- 4 dual-personality ports
- min=0 \ max=4 SFP Transceivers
- 1 HPE X332 575W 100-240VAC to 54VDC PS included
- 1U Height

PDU CABLE NA/MEX/TW/JP

J9729A#B2B

C15 PDU Jumper Cord (NA/MEX/TW/JP)

PDU CABLE ROW

J9729A#B2C

C15 PDU Jumper Cord (ROW)

High Volt Switch to Wall Power Cord

J9729A#B2E

NEMA L6-20P Cord (NA/MEX/JP/TW)

Aruba 2920-48G-POE+ 740W Switch

J9836A

• 44 RJ-45 autosensing 10/100/1000 PoE+ ports

See Configuration **NOTE: 1, 2** 

- 4 RJ-45 dual-personality 10/100/1000 PoE+ ports
- min=0 \ max=4 SFP Transceivers
- 1 HPE X332 1050W 110-240VAC to 54VDC PS included
- 1U Height

J9836A#B2B

PDU CABLE NA/MEX/TW/JP

C15 PDU Jumper Cord (NA/MEX/TW/JP)

# Configuration

PDU CABLE ROW J9836A#B2C

• C15 PDU Jumper Cord (ROW)

High Volt Switch to Wall Power Cord

J9836A#B2E

• NEMA L6-20P Cord (NA/MEX/JP/TW)

No Power Cord J9836A#AC3

No Localized Power Cord Selected

# **Configuration Rules**

#### The following Transceivers install into this Module Switch:

NOTE 1 HPE X121 1G SFP LC LH Transceiver	J4860C
HPE X121 1G SFP LC LX Transceiver	J4859C
HPE X121 1G SFP LC SX Transceiver	J4858C
HP X122 1G SFP LC BX-D Transceiver	J9142B
HP X122 1G SFP LC BX-U Transceiver	J9143B
HPE X111 100M SFP LC FX Transceiver	J9054C

NOTE 2 Localization required on orders without #B2B, #B2C or #B2E options.

# **Rack Level Integration CTO Models**

Aruba 2920 24G Switch J9726A

24 RJ-45 autosensing 10/100/1000 ports
 4 dual-personality ports\
 NOTE: 1, 3, 4, 5

min=0 \ max=4 SFP Transceivers

1 - HPE X331 165W 100-240VAC to 12VDC PS included

• 1U - Height

PDU CABLE NA/MEX/TW/JP J9726A#B2B

• C15 PDU Jumper Cord (NA/MEX/TW/JP)

PDU CABLE ROW J9726A#B2C

• C15 PDU Jumper Cord (ROW)

Aruba 2920 24G POE+ Switch
J9727A

24 RJ-45 autosensing 10/100/1000 PoE+ ports
 4 dual-personality ports
 NOTE: 1, 3, 4, 5

• min=0 \ max=4 SFP Transceivers

1 - HPE X332 575W 100-240VAC to 54VDC PS included

• 1U - Height

# Configuration

• C15 PDU Jumper Cord (NA/MEX/TW/JP)

PDU CABLE ROW

J9727A#B2C

• C15 PDU Jumper Cord (ROW)

Aruba 2920 48G Switch

J9728A See Configuration

**NOTE:** 1, 3, 4, 5

- 48 RJ-45 autosensing 10/100/1000 ports
- 4 dual-personality ports
- min=0 \ max=4 SFP Transceivers
- 1 HPE X331 165W 100-240VAC to 12VDC PS included
- 1U Height

PDU CABLE NA/MEX/TW/JP

J9728A#B2B

• C15 PDU Jumper Cord (NA/MEX/TW/JP)

PDU CABLE ROW

J9728A#B2C

• C15 PDU Jumper Cord (ROW)

Aruba 2920 48G POE+ Switch

J9729A See Configuration

**NOTE:** 1, 3, 4, 5

- 48 RJ-45 autosensing 10/100/1000 PoE+ ports
- 4 dual-personality ports
- min=0 \ max=4 SFP Transceivers
- 1 HPE X332 575W 100-240VAC to 54VDC PS included
- 1U Height

PDU CABLE NA/MEX/TW/JP

J9729A#B2B

• C15 PDU Jumper Cord (NA/MEX/TW/JP)

PDU CABLE ROW

J9729A#B2C

• C15 PDU Jumper Cord (ROW)

Aruba 2920-48G-POE+ 740W Switch

J9836A See Configuration

- 44 RJ-45 autosensing 10/100/1000 PoE+ ports
- 4 RJ-45 dual-personality 10/100/1000 PoE+ ports
- min=0 \ max=4 SFP Transceivers
- 1 HPE X332 1050W 110-240VAC to 54VDC PS included
- 1U Height

**NOTE:** 1, 3, 4, 5

PDU CABLE NA/MEX/TW/JP

J9836A#B2B

• C15 PDU Jumper Cord (NA/MEX/TW/JP)

# Configuration

PDU CABLE ROW J9836A#B2C

• C15 PDU Jumper Cord (ROW)

No Power Cord J9836A#AC3

No Localized Power Cord Selected

# **Configuration Rules**

# NOTE 1 The following Transceivers install into this Module (Use #0D1 quoted to switch if switch is CTO) - if applicable:

HPE X121 1G SFP LC LH Transceiver	J4860C
HPE X121 1G SFP LC LX Transceiver	J4859C
HPE X121 1G SFP LC SX Transceiver	J4858C
HP X122 1G SFP LC BX-D Transceiver	J9142B
HP X122 1G SFP LC BX-U Transceiver	J9143B
HPE X111 100M SFP LC FX Transceiver	J9054C

NOTE 3 If this switch is factory installed in HPE Racks, then the J9583A#0D1 is required. CLIC Only - Allow the J9583AZ in all regions

NOTE 4 Localization required on orders without #B2B or #B2C options

NOTE 5 If HPE CTO Switch Chassis is selected for Rack Level Integration, Then the CTO Switch Chassis needs to integrate (with #0D1) to the HPE Rack.

Remarks Drop down under power supply should offer the following options and results:

Switch/Router/Power Supply to PDU Power Cord - #B2B in North America, Mexico, Taiwan, and Japan or #B2C ROW. (Watson Default B2B or B2C for Rack Level CTO)

Switch/Router/Power Supply to Wall Power Cord - Localized Option (Watson Default for BTO and Box Level CTO)

# **Internal Power Supplies**

System (std 1 // max 1) per switch enclosure

**NOTE:** These Internal Power Supplies are for Field Install as Spares or Upgrades when used internally in the Switches.

See the External/Redundant Power Supplies section under the Switch Enclosure Options below for configuring these Power Supplies in the HP640 Redundant/External PS Shelf.

Aruba X331 165W 100-240VAC/12VDC MODULAR POWER SUPPLY

• includes 1 x c15, 165w (Spare Only)

J9739A See Configuration NOTE: 1, 3, 4

PDU CABLE NA/MEX/TW/JP J9739A#B2B

• C15 PDU Jumper Cord (NA/MEX/TW/JP)

PDU CABLE ROW J9739A#B2C

Page 13

# Configuration

• C15 PDU Jumper Cord (ROW)

High Volt Switch to Wall Power Cord

J9739A#B2E

NEMA L6-20P Cord (NA/MEX/JP/TW)

Aruba X332 575W 100-240VAC/54VDC MODULAR POWER SUPPLY

• includes 1 x c15, 575w (Spare Only)

J9738A See Configuration

**NOTE:** 2, 3, 4

PDU CABLE NA/MEX/TW/JP

• C15 PDU Jumper Cord (NA/MEX/TW/JP)

J9738A#B2B

PDU CABLE ROW

• C15 PDU Jumper Cord (ROW)

J9738A#B2C

High Volt Switch to Wall Power Cord

NEMA L6-20P Cord (NA/MEX/JP/TW)

J9738A#B2E

Aruba X332 1050W 110-240VAC/54VDC MODULAR POWER SUPPLY

• includes 1 x c15, 1050w (Spare or Upgrade Only)

See Configuration

J9737A

**NOTE:** 2, 3, 4

PDU CABLE NA/MEX/TW/JP

• C15 PDU Jumper Cord (NA/MEX/TW/JP)

J9737A#B2B

PDU CABLE ROW

• C15 PDU Jumper Cord (ROW)

J9737A#B2C

High Volt Switch to Wall Power Cord

NEMA L6-20P Cord (NA/MEX/JP/TW)

J9737A#B2E

# **Configuration Rules**

NOTE 1 This power supply is only supported on the J9726A and J9728A.

NOTE 2 This power supply is only supported on the J9727A, J9729A and J9836A.

NOTE 3 Localization required on orders without #B2B, #B2C or #B2E options.

# Configuration

NOTE 4 If #B2E is selected Then replace Localized option with #B2E for power supply and with #B2E for switch. (Offered only in NA, Mexico,, Taiwan, and Japan)

Remarks Drop down under power supply should offer the following options and results:

Switch/Router/Power Supply to PDU Power Cord - #B2B in North America, Mexico, Taiwan, and Japan or #B2C ROW. (Watson Default B2B or B2C for Rack Level CTO)

Switch/Router/Power Supply to Wall Power Cord - Localized Option (Watson Default for BTO and Box Level CTO) High Volt Switch/Router/Power Supply to Wall Power Cord - #B2E Option. (Offered only in North America, Mexico, Taiwan, and Japan)

# Enter the following menu selections as integrated to the CTO Model X server above if order is factory built

# **Networking**

# **Ethernet Modules**

System (std 0 // max 2) User Selection (min 0 // max 2) per enclosure

Aruba 2920 2-port 10GbE SFP+ Module	J9731A
<ul> <li>min=0 \ max=2 SFP + Transceivers</li> </ul>	See Configuration
	NOTE: 1

Aruba 2920 2-port 10GBASE-T Module J9732A

# **Configuration Rules**

# NOTE 1 The following Transceivers install into this Module (Use #0D1 or #B01 quoted to switch if switch is CTO) - if applicable:

HPE X121 1G SFP LC LH Transceiver	J4860C
HPE X121 1G SFP LC LX Transceiver	J4859C
HPE X121 1G SFP LC SX Transceiver	J4858C
HP X122 1G SFP LC BX-D Transceiver	J9142B
HP X122 1G SFP LC BX-U Transceiver	J9143B
HPE X132 10G SFP+ LC SR Transceiver	J9150A
HPE X132 10G SFP+ LC ER Transceiver	J9153A
HPE X132 10G SFP+ LC LR Transceiver	J9151A
HPE X132 10G SFP+ LC LRM Transceiver	J9152A
HPE X242 10G SFP+ to SFP+ 1m Direct Attach Copper Cable	J9281B
HPE X242 10G SFP+ to SFP+ 3m Direct Attach Copper Cable	J9283B
HPE X242 10G SFP+ to SFP+ 7m Direct Attach Copper Cable	J9285B
HPE X244 10G XFP to SFP+ 1m Direct Attach Copper Cable	J9300A
HPE 10G X244 XFP to SFP+ 3m Direct Attach Copper Cable	J9301A
HPE 10G X244 XFP to SFP+ 5m Direct Attach Copper Cable	J9302A

# **Stacking Modules**

System (std 0 // max 1) User Selection (min 0 // max 1) per enclosure

# Configuration

Aruba 2920 2-port Stacking Module

• min=1 \ max=2 Stacking Cables

J9733A See Configuration NOTE: 1

# **Configuration Rules**

# NOTE 1 One of the following Stacking Cables must be selected:

Aruba 2920/2930M 0.5m Stacking Cable (Default)	J9734A
Aruba 2920/2930M 1m Stacking Cable	J9735A
Aruba 2920/2930M 3m Stacking Cable	J9736A

# **Transceivers**

# **SFP Transceivers**

HPE X121 1G SFP LC LH Transceiver	J4860C
HPE X121 1G SFP LC LX Transceiver	J4859C
HPE X121 1G SFP LC SX Transceiver	J4858C
HP X122 1G SFP LC BX-D Transceiver	J9142B
HP X122 1G SFP LC BX-U Transceiver	J9143B
HPE X111 100M SFP LC FX Transceiver	J9054C

# **SFP+ Transceivers**

HPE X132 10G SFP+ LC ER Transceiver	J9153A
HPE X132 10G SFP+ LC SR Transceiver	J9150A
HPE X132 10G SFP+ LC LR Transceiver	J9151A
HPE X132 10G SFP+ LC LRM Transceiver	J9152A
HPE X242 10G SFP+ to SFP+ 1m Direct Attach Copper Cable	J9281B
HPE X242 10G SFP+ to SFP+ 3m Direct Attach Copper Cable	J9283B
HPE X242 10G SFP+ to SFP+ 7m Direct Attach Copper Cable	J9285B
HPE X244 10G XFP to SFP+ 1m Direct Attach Copper Cable	J9300A
HP 10G X244 XFP to SFP+ 3m Direct Attach Copper Cable	J9301A
HP 10G X244 XFP to SFP+ 5m Direct Attach Copper Cable	J9302A

# **Cables**

# **Stacking Cables**

Aruba 2920/2930M 0.5m Stacking Cable	J9734A
Aruba 2920/2930M 1m Stacking Cable	J9735A
Aruba 2920/2930M 3m Stacking Cable	J9736A

# **Multi-Mode Cables**

HPE LC to LC Multi-mode OM3 2-Fiber 0.5m 1-Pack Fiber Optic Cable	AJ833A
HPE LC to LC Multi-mode OM3 2-Fiber 1.0m 1-Pack Fiber Optic Cable	AJ834A

# Configuration

HPE LC to LC Multi-mode OM3 2-Fiber 2.0m 1-Pack Fiber Optic Cable	AJ835A
HPE LC to LC Multi-mode OM3 2-Fiber 5.0m 1-Pack Fiber Optic Cable	AJ836A
HPE LC to LC Multi-mode OM3 2-Fiber 15.0m 1-Pack Fiber Optic Cable	AJ837A
HPE LC to LC Multi-mode OM3 2-Fiber 30.0m 1-Pack Fiber Optic Cable	AJ838A
HPE LC to LC Multi-mode OM3 2-Fiber 50.0m 1-Pack Fiber Optic Cable	AJ839A
HPE Premier Flex LC/LC Multi-mode OM4 2 fiber 1m Cable	QK732A
HPE Premier Flex LC/LC Multi-mode OM4 2 fiber 2m Cable	QK733A
HPE Premier Flex LC/LC Multi-mode OM4 2 fiber 5m Cable	QK734A
HPE Premier Flex LC/LC Multi-mode OM4 2 fiber 15m Cable	QK735A
HPE Premier Flex LC/LC Multi-mode OM4 2 fiber 30m Cable	QK736A
HPE Premier Flex LC/LC Multi-mode OM4 2 fiber 50m Cable	QK737A

# **Switch Enclosure Options**

# **Mounting Kit**

HPE X410 1U Universal 4-post Rackmount Kit

J9583A
See Configuration
NOTE: 1

# **Configuration Rules**

NOTE 1 If this Mounting Kit is order with #0D1 then it integrates to the HPE Universal Rack. (not the switch)

# **External/Redundant Power Supplies**

Aruba 640 Redundant/External Power Supply Shelf

Height = 1Uincludes 1 x c13, 800w

J9805A See Configuration NOTE: 1, 3, 4, 5, 6

Aruba X331 165W 100-240VAC/12VDC MODULAR POWER SUPPLY

• includes 1 x c15, 165w

J9739A

See Configuration NOTE: 2, 7

PDU CABLE NA/MEX/TW/JP

J9739A#B2B

• C15 PDU Jumper Cord (NA/MEX/TW/JP)

PDU CABLE ROW

J9739A#B2C

• C15 PDU Jumper Cord (ROW)

High Volt Switch to Wall Power Cord

J9739A#B2E

NEMA L6-20P Cord (NA/MEX/JP/TW)

Aruba X332 575W 100-240VAC/54VDC MODULAR POWER SUPPLY

J9738A

# Configuration

• includes 1 x c15, 575w See Configuration

**NOTE:** 2, 7

PDU CABLE NA/MEX/TW/JP

J9738A#B2B

• C15 PDU Jumper Cord (NA/MEX/TW/JP)

PDU CABLE ROW J9738A#B2C

• C15 PDU Jumper Cord (ROW)

High Volt Switch to Wall Power Cord J9738A#B2E

NEMA L6-20P Cord (NA/MEX/JP/TW)

Aruba X332 1050W 110-240VAC/54VDC MODULAR POWER SUPPLY

J9737A

includes 1 x c15, 1050w See Configuration

NOTE: 2, 7

PDU CABLE NA/MEX/TW/JP J9737A#B2B

• C15 PDU Jumper Cord (NA/MEX/TW/JP)

PDU CABLE ROW J9737A#B2C

• C15 PDU Jumper Cord (ROW)

High Volt Switch to Wall Power Cord

J9737A#B2E

NEMA L6-20P Cord (NA/MEX/JP/TW)

# **Configuration Rules**

NOTE 1 Can take up to Three internal power supplies. (J9737A, J9738A and J9739A) System

(std 0 // max 3) User Selection (min 1 // max 3) per Power Supply enclosure. Mixing or

matching of the 3 different power supplies is supported in the Chassis.

NOTE 2 Localization required on orders without #B2B, #B2C or #B2E options.

NOTE 3 No Localization. Localization is on the internal Power supplies.

NOTE 4 Up to eight (8) Switch Chassis can be connected to this External Redundant Power

Source.

Power supply slot 1 supports up to 4 cables

Power supply slot 2 supports up to 2 cables

Power supply slot 3 supports up to 2 cables

Supported on J9726A, J9727A, J9728A, J9729A and J9836A switches only.

# Configuration

NOTE 5 If this RPS/EPS is installed in HPE Universal Racks, Then the J9583A#0D1 is required

NOTE 6 This Power Shelf can only have #0D1 if a Universal Rack is on the order

NOTE 7 This Power Supply can only have #0D1 if the J9805A#0D1(PS Shelf) is on the order

Remarks: For J9726A, and J9728A, the power supply in J9805A must be J9739A (165W).

For J9727A and J9729A, the power supply in J9805A must be J9737A (1050W) or

J9738A (575W).

For J9836A, the power supply in J9805A must be J9737A (1050W).

Drop down under power supply should offer the following options and results: Switch/Router/Power Supply to PDU Power Cord - #B2B in North America, Mexico, Taiwan, and Japan or #B2C ROW. (Watson Default B2B or B2C for Rack Level CTO) Switch/Router/Power Supply to Wall Power Cord - Localized Option (Watson Default

for BTO and Box Level CTO)

High Volt Switch/Router/Power Supply to Wall Power Cord - #B2E Option. (Offered

only in North America, Mexico, Taiwan, and Japan)

# **External/Redundant Power Cables**

Aruba 640 Redundant/External Power Supply 1m Cable

J9806A See Configuration NOTE: 1

# **Configuration Rules**

NOTE 1 1, 2, 3 or 4 cables per AC Power Supply used with J9805A supported. System (std 0 //

max 8) User Selection (min 1 // max 8) per Power Supply enclosure.

Power supply slot 1 supports up to 4 cables Power supply slot 2 supports up to 2 cables Power supply slot 3 supports up to 2 cables

**Aruba 2920 Switch Series** QuickSpecs

# **Technical Specifications**

Aruba 2920 24G Switch (J9726A)

I/O ports and slots 20 RJ-45 autosensing 10/100/1000 ports (IEEE 802.3 Type 10BASE-T, IEEE 802.3u Type 100BASE-TX,

IEEE 802.3ab Type 1000BASE-T); Duplex: 10BASE-T/100BASE-TX: half or full; 1000BASE-T: full only 4 RJ-45 dual-personality 10/100/1000 ports (IEEE 802.3 Type 10BASE-T, IEEE 802.3u Type 100BASE-

TX, IEEE 802.3ab Type 1000BASE-T)

2 module slots

Additional ports and 1 stacking module slot

1 dual-personality (RJ-45 or USB micro-B) slots

1 USB 1.1

1 RJ-45 out-of-band management port

1 power supply slot Power supplies

1 minimum power supply required

includes: 1 x J9739A (HPE X331 165W 100-240VAC to 12VDC Modular Power Supply)

17.42(w) x 13.23(d) x 1.75(h) in (44.25 x 33.6 x 4.45 cm) (1U height) **Physical Dimensions** 

characteristics

Weight 11.57 lb (5.25 kg)

Memory and

processor

Tri Core ARM1176 @ 625 MHz, 512 MB SDRAM, 1 GB flash MB; packet buffer size: 11.25 MB (6.75 MB

dynamic egress + 4.5 MB ingress)

Performance 100 Mb Latency  $< 9.0 \mu s$  (FIFO 64-byte packets)

> 1000 Mb Latency  $< 3.3 \mu s$  (FIFO 64-byte packets) 10 Gbps Latency  $< 3.3 \mu s$  (FIFO 64-byte packets)

**Throughput** up to 95.2 Mpps

Switching capacity 128 Gbps

Routing table size 2048 entries (IPv4), 256 entries (IPv6)

MAC address table size 16000 entries

**Environment** Operating temperature 32°F to 131°F (0°C to 55°C)

> **Operating relative humidity** 15% to 95%, noncondensing -40°F to 158°F (-40°C to 70°C) Non-operating/

Storage temperature

Non-operating/ 15% to 95%, noncondensing

Storage relative humidity

Altitude up to 10,000 ft (3 km)

Power: 57 dB. Pressure: 41.4 dB Acoustic

**Electrical** 50/60 Hz Frequency characteristics

80plus.org Certification Silver

Maximum heat dissipation 198 BTU/hr (208.89 kJ/hr) 100 - 240 VAC, rated Voltage

58 W Maximum power rating 26 W Idle power

**NOTES** Idle power is the actual power consumption of the device with no ports

Maximum power rating and maximum heat dissipation are the worst-case theoretical maximum numbers provided for planning the infrastructure with fully loaded PoE (if equipped), 100% traffic, all ports plugged in, and

all modules populated.

# **Technical Specifications**

Safety CE Labeled; EN 60825-1 Safety of Laser Products-Part 1; FCC Part 15, Subpart B; GOST; EU RoHS

> Compliant; EN 55022 Class A; EN 55024: 1998; C-Tick; ICES-003, Class A; VCCI Class A; IEC 60950-1 :Second Edition; IEC 60825-1; EN62479:2010; CSA C22.2 No. 60950-1-07 2nd Edition; EN 60950-

1:2006+A11:2009+A1:2010+A12:2011; IEC 60950-1 (ed.2): am1

**Emissions** FCC part 15 Class A; VCCI Class A; EN 55022/CISPR 22 Class A

**Immunity** EN EN 55024, CISPR 24

> **ESD** IEC 61000-4-2 **Radiated** IEC 61000-4-3 **EFT/Burst** IEC 61000-4-4 IEC 61000-4-5 Surge IEC 61000-4-6 **Conducted** Power frequency magnetic IEC 61000-4-8

field

Voltage dips and IEC 61000-4-11

interruptions

**Harmonics** IEC 61000-3-2 **Flicker** IEC 61000-3-3

Management Aruba AirWave Network Management; Aruba Central; IMC – Intelligent Management Center; Command-

> line interface; Web browser; Configuration menu; Out-of-band management (RJ-45 Ethernet); SNMP manager; Telnet; RMON1; FTP; In-line and out-of-band; Out-of-band management (serial RS-232c or

micro usb)

**Services** Refer to the Hewlett Packard Enterprise website at http://www.hpe.com/networking/services for details

on the service-level descriptions and product numbers. For details about services and response times in

your area, please contact your local Hewlett Packard Enterprise sales office.

# Aruba 2920 24G POE+ Switch (J9727A)

20 RJ-45 autosensing 10/100/1000 PoE+ ports (IEEE 802.3 Type 10BASE-T, IEEE 802.3u Type I/O ports and slots

100BASE-TX, IEEE 802.3ab Type 1000BASE-T, IEEE 802.3at PoE+); Duplex: 10BASE-T/100BASE-TX:

half or full; 1000BASE-T: full only

4 RJ-45 dual-personality 10/100/1000 PoE+ ports (IEEE 802.3 Type 10BASE-T, IEEE 802.3u Type

100BASE-TX, IEEE 802.3ab Type 1000BASE-T, IEEE 802.3at PoE+)

2 module slots

Additional ports and 1 stacking module slot

slots

1 dual-personality (RJ-45 or USB micro-B)

1 USB 1.1

**Dimensions** 

1 RJ-45 out-of-band management port

**Power supplies** 

1 power supply slot

1 minimum power supply required

includes: 1 x J9738A (HPE X332 575W 100-240VAC to 54VDC Modular Power Supply)

**Physical** characteristics

> Weight 12.04 lb (5.46 kg)

Memory and processor

Tri Core ARM1176 @ 625 MHz, 512 MB SDRAM, 1 GB flash; packet buffer size: 11.25 MB (6.5 MB

17.42(w) x 13.23(d) x 1.75(h) in (44.25 x 33.6 x 4.45 cm) (1U height)

dynamic egress + 4.5 MB ingress)

**Performance** 100 Mb Latency  $< 9.0 \mu s$  (FIFO 64-byte packets)

> 1000 Mb Latency  $< 3.3 \mu s$  (FIFO 64-byte packets) 10 Gbps Latency  $< 3.3 \mu s$  (FIFO 64-byte packets)

up to 95.2 Mpps **Throughput** 

# **Technical Specifications**

Switching capacity 128 Gbps

Routing table size 2048 entries (IPv4), 256 entries (IPv6)

MAC address table size 16000 entries

**Environment** Operating temperature 32°F to 131°F (0°C to 55°C)

> Operating relative humidity 15% to 95%, noncondensing Non-operating/ -40°F to 158°F (-40°C to 70°C)

Storage temperature

Non-operating/ 15% to 95%, noncondensing

Storage relative humidity

**Altitude** up to 10,000 ft (3 km)

Acoustic Power: 61 dB. Pressure: 44.9 dB

**Electrical** characteristics

**Emissions** 

Frequency 50/60 Hz 80 plus.org Certification Silver

358 BTU/hr (377.69 kJ/hr) Maximum heat dissipation

Voltage 100 - 240 VAC, rated

Maximum power rating 475 W Idle power 42 W

PoE power 370 W PoE+

**NOTES** Idle power is the actual power consumption of the device with no ports

connected.

Maximum power rating and maximum heat dissipation are the worstcase theoretical maximum numbers provided for planning the

infrastructure with fully loaded PoE (if equipped), 100% traffic, all ports

plugged in, and all modules populated.

PoE power is the power supplied by the internal power supply.

It is dependent on the type and quantity of power supplies and may be supplemented with the use of an external power supply (EPS).

370 W of PoE+ power is available using the internal default power

supply.

Safety CE Labeled; EN 60825-1 Safety of Laser Products-Part 1; FCC Part 15, Subpart B; GOST; EU RoHS

> Compliant; EN 55022 Class A; EN 55024: 1998; C-Tick; ICES-003, Class A; VCCI Class A; IEC 60950-1 :Second Edition; IEC 60825-1; EN62479:2010; CSA C22.2 No. 60950-1-07 2nd Edition; EN 60950-

1:2006+A11:2009+A1:2010+A12:2011; IEC 60950-1 (ed.2): am1 FCC part 15 Class A; VCCI Class A; EN 55022/CISPR 22 Class A

**Immunity** 

ΕN EN 55024, CISPR 24

**ESD** IEC 61000-4-2 Radiated IEC 61000-4-3 **EFT/Burst** IEC 61000-4-4 IEC 61000-4-5 Surge **Conducted** IEC 61000-4-6 IEC 61000-4-8 Power frequency magnetic

field

Voltage dips and IEC 61000-4-11

interruptions

**Harmonics** IEC 61000-3-2 **Flicker** IEC 61000-3-3

# **Technical Specifications**

Management Aruba AirWave Network Management; Aruba Central; IMC – Intelligent Management Center; Command-

line interface; Web browser; Configuration menu; Out-of-band management (RJ-45 Ethernet); SNMP manager; Telnet; RMON1; FTP; In-line and out-of-band; Out-of-band management (serial RS-232c or

micro usb)

Services Refer to the Hewlett Packard Enterprise website at <a href="http://www.hpe.com/networking/services">http://www.hpe.com/networking/services</a> for

details on the service-level descriptions and product numbers. For details about services and response

times in your area, please contact your local Hewlett Packard Enterprise sales office.

# Aruba 2920 48G Switch (J9728A)

I/O ports and slots 44 RJ-45 autosensing 10/100/1000 ports (IEEE 802.3 Type 10BASE-T, IEEE 802.3u Type 100BASE-TX,

IEEE 802.3ab Type 1000BASE-T); Duplex: 10BASE-T/100BASE-TX: half or full; 1000BASE-T: full only 4 RJ-45 dual-personality 10/100/1000 ports (IEEE 802.3 Type 10BASE-T, IEEE 802.3u Type 100BASE-

TX, IEEE 802.3ab Type 1000BASE-T)

2 module slots

Additional ports and

1 stacking module slot

slots

1 dual-personality (RJ-45 or USB micro-B)

1 USB 1.1

1 RJ-45 out-of-band management port

**Power supplies** 

1 power supply slot

1 minimum power supply required

includes: 1 x J9739A (HPE X331 165W 100-240VAC to 12VDC Modular Power Supply)

Physical

Dimensions

17.42(w) x 13.23(d) x 1.75(h) in (44.25 x 33.6 x 4.45 cm) (1U height)

characteristics

**Weight** 11.95 lb (5.42 kg)

Memory and processor

Tri Core ARM1176 @ 625 MHz, 512 MB SDRAM, 1 GB flash; packet buffer size: 11.25 MB (6.75 MB

dynamic egress + 4.5 MB ingress)

**Performance** 100 Mb Latency < 9.0 μs (FIFO 64-byte packets)

**1000 Mb Latency** <  $3.3 \mu s$  (FIFO 64-byte packets) **10 Gbps Latency** <  $3.2 \mu s$  (FIFO 64-byte packets)

**Throughput** up to 130.9 Mpps

Switching capacity 176 Gbps

**Routing table size** 2048 entries (IPv4), 256 entries (IPv6)

MAC address table size 16000 entries

**Environment** Operating temperature 32°F to 131°F (0°C to 55°C)

Operating relative humidity 15% to 95%, noncondensing Non-operating/  $-40^{\circ}F$  to  $158^{\circ}F$  ( $-40^{\circ}C$  to  $70^{\circ}C$ )

Storage temperature

**Non-operating/** 15% to 95%, noncondensing

Storage relative humidity

**Altitude** up to 10,000 ft (3 km)

**Acoustic** Power: 57 dB, Pressure: 41.8 dB

**Electrical** Frequency 50/60 Hz

characteristics Achieved A

Achieved Miercom Certified Green Award

**80plus.org Certification** Silver

**Maximum heat dissipation** 239 BTU/hr (252.15 kJ/hr)

Voltage 100 - 240 VAC, rated

Maximum power rating 70 W

# **Technical Specifications**

Idle power 27 W

**NOTES** Idle power is the actual power consumption of the device with no ports

Maximum power rating and maximum heat dissipation are the worst-

case theoretical maximum numbers provided for planning the

infrastructure with fully loaded PoE (if equipped).

100% traffic, all ports plugged in, and all modules populated

CE Labeled; EN 60825-1 Safety of Laser Products-Part 1; FCC Part 15, Subpart B; GOST; EU RoHS Safety

> Compliant; EN 55022 Class A; EN 55024: 1998; C-Tick; ICES-003, Class A; VCCI Class A; IEC 60825-1; IEC 60950-1, Second Edition; EN62479:2010; CSA C22.2 No. 60950-1-07 2nd Edition; EN 60950-

1:2006+A11:2009+A1:2010+A12:2011; IEC 60950-1 (ed.2): am1

**Emissions** FCC part 15 Class A; VCCI Class A; EN 55022/CISPR 22 Class A

**Immunity** EN 55024, CISPR 24 ΕN

> IEC 61000-4-2 **Radiated** IEC 61000-4-3 **EFT/Burst** IEC 61000-4-4 IEC 61000-4-5 Surge **Conducted** IEC 61000-4-6 IEC 61000-4-8

Power frequency magnetic

field

**ESD** 

Voltage dips and IEC 61000-4-11

interruptions

**Harmonics** IEC 61000-3-2 **Flicker** IEC 61000-3-3

Aruba AirWave Network Management; Aruba Central; IMC - Intelligent Management Center; Command-Management

> line interface; Web browser; Configuration menu; Out-of-band management (RJ-45 Ethernet); SNMP manager; Telnet; RMON1; FTP; In-line and out-of-band; Out-of-band management (serial RS-232c or

micro usb)

**Services** Refer to the Hewlett Packard Enterprise website at <a href="http://www.hpe.com/networking/services">http://www.hpe.com/networking/services</a> for

details on the service-level descriptions and product numbers. For details about services and response

times in your area, please contact your local Hewlett Packard Enterprise sales office.

# **Aruba 2920 48G POE+ Switch (**J9729A)

I/O ports and slots 44 RJ-45 autosensing 10/100/1000 PoE+ ports (IEEE 802.3 Type 10BASE-T, IEEE 802.3u Type

100BASE-TX, IEEE 802.3ab Type 1000BASE-T, IEEE 802.3at PoE+); Duplex: 10BASE-T/100BASE-TX:

half or full; 1000BASE-T: full only

4 RJ-45 dual-personality 10/100/1000 PoE+ ports (IEEE 802.3 Type 10BASE-T, IEEE 802.3u Type

100BASE-TX, IEEE 802.3ab Type 1000BASE-T, IEEE 802.3at PoE+)

2 module slots

Additional ports and 1 stacking module slot

slots 1 dual-personality (RJ-45 or USB micro-B)

1 RJ-45 out-of-band management port

**Power supplies** 1 power supply slot

1 minimum power supply required

includes: 1 x J9738A (HPE X332 575W 100-240VAC to 54VDC Modular Power Supply)

17.42(w) x 13.23(d) x 1.73(h) in (44.25 x 33.6 x 4.39 cm) (1U height) **Physical Dimensions** 

characteristics

Weight 12.57 lb (5.7 kg)

# **Technical Specifications**

Memory and processor

Tri Core ARM1176 @ 625 MHz, 512 MB SDRAM, 1 GB flash; packet buffer size: 11.25 MB (6.75 MB

dynamic egress + 4.5 MB ingress)

**Performance** 100 Mb Latency < 9.0 μs (FIFO 64-byte packets)

**1000 Mb Latency**  $< 3.2 \mu s$  (FIFO 64-byte packets) **10 Gbps Latency**  $< 3.2 \mu s$  (FIFO 64-byte packets)

**Throughput** up to 130.9 Mpps

Switching capacity 176 Gbps

**Routing table size** 2048 entries (IPv4), 256 entries (IPv6)

MAC address table size 16000 entries

**Environment** Operating temperature 32°F to 131°F (0°C to 55°C)

Operating relative humidity 15% to 95%, noncondensing Non-operating/  $-40^{\circ}F$  to  $158^{\circ}F$  ( $-40^{\circ}C$  to  $70^{\circ}C$ )

Storage temperature

Non-operating/

Storage relative humidity

15% to 95%, noncondensing

**Altitude** up to 10,000 ft (3 km)

**Acoustic** Power: 62 dB, Pressure: 45.2 dB

Electrical characteristics

Frequency 50/60 Hz

**80plus.org Certification** Silver

Maximum heat dissipation 399 BTU/hr (420.95 kJ/hr)

Voltage 100 - 240 VAC, rated

PoE power 370 W PoE+

**NOTES** Idle power is the actual power consumption of the device with no ports

connected.

Maximum power rating and maximum heat dissipation are the worstcase theoretical maximum numbers provided for planning the

infrastructure with fully loaded PoE (if equipped), 100% traffic, all ports

plugged in, and all modules populated.

PoE power is the power supplied by the internal power supply. It is dependent on the type and quantity of power supplies and may be supplemented with the use of an external power supply (EPS). 370 W of PoE+ power is available using the internal default power

supply.

Safety CE Labeled; EN 60825-1 Safety of Laser Products-Part 1; FCC Part 15, Subpart B; GOST; EU RoHS

Compliant; EN 55022 Class A; EN 55024: 1998; C-Tick; ICES-003, Class A; VCCI Class A; IEC 60825-1; IEC 60950-1, Second Edition; EN62479:2010; CSA C22.2 No. 60950-1-07 2nd Edition; EN 60950-

1:2006+A11:2009+A1:2010+A12:2011; IEC 60950-1 (ed.2): am1

**Emissions** FCC part 15 Class A; VCCI Class A; EN 55022/CISPR 22 Class A

**Immunity** EN EN 55024, CISPR 24

 ESD
 IEC 61000-4-2

 Radiated
 IEC 61000-4-3

 EFT/Burst
 IEC 61000-4-4

 Surge
 IEC 61000-4-5

 Conducted
 IEC 61000-4-6

# **Technical Specifications**

Power frequency magnetic IEC 61000-4-8

field

Voltage dips and IEC 61000-4-11

interruptions

**Harmonics** IEC 61000-3-2 **Flicker** IEC 61000-3-3

Management Aruba AirWave Network Management; Aruba Central; IMC - Intelligent Management Center; Command-

line interface; Web browser; Configuration menu; Out-of-band management (RJ-45 Ethernet); SNMP manager; Telnet; RMON1; FTP; In-line and out-of-band; Out-of-band management (serial RS-232c or

micro usb)

**Services** Refer to the Hewlett Packard Enterprise website at <a href="http://www.hpe.com/networking/services">http://www.hpe.com/networking/services</a> for

details on the service-level descriptions and product numbers. For details about services and response

times in your area, please contact your local Hewlett Packard Enterprise sales office.

Aruba 2920-48G-POE+ 740W Switch (J9836A)

I/O ports and slots 44 RJ-45 autosensing 10/100/1000 PoE+ ports (IEEE 802.3 Type 10BASE-T, IEEE 802.3u Type

100BASE-TX, IEEE 802.3ab Type 1000BASE-T, IEEE 802.3at PoE+); Duplex: 10BASE-T/100BASE-TX:

half or full; 1000BASE-T: full only

4 RJ-45 dual-personality 10/100/1000 PoE+ ports (IEEE 802.3 Type 10BASE-T, IEEE 802.3u Type

100BASE-TX, IEEE 802.3ab Type 1000BASE-T, IEEE 802.3at PoE+) 2 module slots

Additional ports and

slots

1 stacking module slot

1 dual-personality (RJ-45 or USB micro-B)

1 USB 1.1

**Dimensions** 

1 RJ-45 out-of-band management port

**Power supplies** 1 power supply slot

1 minimum power supply required

includes: 1 x J9737A (HPE X332 1050W 110-240VAC to 54VDC Power Supply)

**Physical** 

characteristics

17.42(w) x 13.23(d) x 1.73(h) in (44.25 x 33.6 x 4.39 cm) (1U height)

Weight 12.86 lb (5.83 kg)

Memory and processor Tri Core ARM1176 @ 625 MHz, 512 MB SDRAM, 1 GB flash; packet buffer size: 11.25 MB

(6.75 MB dynamic egress + 4.5 MB ingress)

**Performance** 100 Mb Latency < 9.0 µs (FIFO 64-byte packets)

> 1000 Mb Latency  $< 3.2 \mu s$  (FIFO 64-byte packets) 10 Gbps Latency  $< 3.2 \mu s$  (FIFO 64-byte packets)

**Throughput** up to 130.9 Mpps

Switching capacity 176 Gbps

Routing table size 2048 entries (IPv4), 256 entries (IPv6)

MAC address table size 16000 entries

**Environment** Operating temperature 32°F to 131°F (0°C to 55°C) Operating relative

humidity

15% to 95%, noncondensing

-40°F to 158°F (-40°C to 70°C) Non-operating/

Storage temperature

Non-operating/ 15% to 95%, noncondensing

Storage relative humidity

Altitude up to 10,000 ft (3 km)

Power: 53 dB, Pressure: 38.3 dB Acoustic

# **Technical Specifications**

Electrical characteristics

**Frequency** 50/60 Hz **80plus.org Certification** Gold

**Maximum heat dissipation** 399 BTU/hr (420.95 kJ/hr) **Voltage** 110 - 240 VAC, rated

Maximum power rating881 WIdle power52 W

**PoE power** 740 W PoE+

NOTES Idle power is the actual power consumption of the device with no ports

connected.

Maximum power rating and maximum heat dissipation are the worst-case theoretical maximum numbers provided for planning the infrastructure with fully loaded PoE (if equipped), 100% traffic, all ports plugged in, and

all modules populated.

PoE power is the power supplied by the internal power supply. It is dependent on the type and quantity of power supplies and may be supplemented with the use of an external power supply (EPS).

Idle power is the actual power consumption of the device with no ports connected. 740 W of PoE+ power is available using the internal default

power supply.

Safety

CE Labeled; EN 60825-1 Safety of Laser Products-Part 1; FCC Part 15, Subpart B; GOST; EU RoHS Compliant; EN 55022 Class A; EN 55024: 1998; C-Tick; ICES-003, Class A; VCCI Class A; IEC 60950-1: Second Edition; IEC 60825-1; EN62479:2010; CSA C22.2 No. 60950-1-07 2nd Edition; EN 60950-1:2006+A11:2009+A1:2010+A12:2011; IEC 60950-1 (ed.2): am1

Emissions

FCC part 15 Class A; VCCI Class A; EN 55022/CISPR 22 Class A

**Immunity** 

EN EN 55024, CISPR 24

ESD IEC 61000-4-2

Radiated IEC 61000-4-3

EFT/Burst IEC 61000-4-4

Surge IEC 61000-4-5

Conducted IEC 61000-4-6

Power frequency magnetic IEC 61000-4-8

field

Voltage dips and IEC 61000-4-11

interruptions

HarmonicsIEC 61000-3-2FlickerIEC 61000-3-3

Management

Aruba AirWave Network Management; Aruba Central; IMC - Intelligent Management Center; Command-line interface; Web browser; Configuration menu; Out-of-band management (RJ-45 Ethernet); SNMP manager; Telnet; RMON1; FTP; In-line and out-of-band; Out-of-band management (serial RS-232c or micro usb)

Services

Refer to the Hewlett Packard Enterprise website at <a href="http://www.hpe.com/networking/services">http://www.hpe.com/networking/services</a> for details on the service-level descriptions and product numbers. For details about services and response times in your area, please contact your local Hewlett Packard Enterprise sales office.

Standards and protocols (applies to all products in series)

Denial of service protection

CPU DoS Protection

# **Technical Specifications**

**Device Management** RFC 1155 Structure and Mgmt Information (SMIv1)

RFC 1157 SNMPv1/v2c RFC 1591 DNS (client)

RFC 1901 (Community based SNMPv2)

RFC 1901-1907 SNMPv2c, SMIv2 and Revised MIB-II

RFC 1908 (SNMP v1/2 Coexistence)

RFC 2576 (Coexistence between SNMP V1, V2, V3)

RFC 2578-2580 SMIv2

RFC 2579 (SMIv2 Text Conventions) RFC 2580 (SMIv2 Conformance)

RFC 2819 (RMON groups Alarm, Event, History and Statistics only)

RFC 3416 (SNMP Protocol Operations v2) RFC 3417 (SNMP Transport Mappings)

HTML and telnet management HTTP, SSHv1, and Telnet Multiple Configuration Files Multiple Software Images

SNMP v3 and RMON RFC support

SSHv1/SSHv2 Secure Shell

TACACS/TACACS+

Web UI

# **General Protocols** IEEE 802.1AX-2008 Link Aggregation

IEEE 802.1D MAC Bridges

IEEE 802.1p Priority IEEE 802.1Q VLANs

IEEE 802.1s Multiple Spanning Trees

IEEE 802.1v VLAN classification by Protocol and Port IEEE 802.1w Rapid Reconfiguration of Spanning Tree

IEEE 802.3ab 1000BASE-T

IEEE 802.3ad Link Aggregation Control Protocol (LACP)

IEEE 802.3af Power over Ethernet

IEEE 802.3at PoE+

IEEE 802.3az Energy Efficient Ethernet

IEEE 802.3x Flow Control

RFC 768 UDP

RFC 783 TFTP Protocol (revision 2)

RFC 792 ICMP RFC 793 TCP RFC 826 ARP RFC 854 TELNET RFC 868 Time Protocol RFC 951 BOOTP

RFC 1058 RIPv1

RFC 1256 ICMP Router Discovery Protocol (IRDP)

RFC 1350 TFTP Protocol (revision 2)

RFC 1519 CIDR

RFC 1542 BOOTP Extensions

RFC 1918 Address Allocation for Private Internet RFC 2030 Simple Network Time Protocol (SNTP) v4

RFC 2131 DHCP

RFC 2236 IGMP Snooping

RFC 2453 RIPv2

RFC 2865 Remote Authentication Dial In User Service (RADIUS)

RFC 2866 RADIUS Accounting

# **Technical Specifications**

RFC 3046 DHCP Relay Agent Information Option

RFC 3411 An Architecture for Describing Simple Network Management Protocol (SNMP)

Management Frameworks

RFC 3412 Message Processing and Dispatching for the Simple Network Management Protocol (SNMP)

RFC 3413 Simple Network Management Protocol (SNMP) Applications

RFC 3414 User-based Security Model (USM) for version 3 of the Simple Network Management Protocol (SNMPv3)

RFC 3415 View-based Access Control Model (VACM) for the Simple Network Management Protocol (SNMP)

RFC 3416 Protocol Operations for SNMP

RFC 3417 Transport Mappings for the Simple Network Management Protocol (SNMP)

RFC 3418 Management Information Base (MIB) for the Simple Network Management Protocol (SNMP)

RFC 3575 IANA Considerations for RADIUS

RFC 3576 Ext to RADIUS (CoA only)

RFC 4541 Considerations for Internet Group Management Protocol (IGMP) and Multicast Listener

Discovery (MLD) Snooping Switches

RFC 4675 RADIUS VLAN & Priority

RFC 4861 Neighbor Discovery for IP version 6 (IPv6)

RFC 4862 IPv6 Stateless Address Autoconfiguration

RFC 5905 Network Time Protocol Version 4: Protocol and Algorithms Specification

UDLD (Uni-directional Link Detection)

#### **IP Multicast**

RFC 1112 IGMP

RFC 2236 IGMPv2

RFC 2710 Multicast Listener Discovery (MLD) for IPv6

RFC 3376 IGMPv3

RFC 4541 Considerations for Internet Group Management Protocol (IGMP) and Multicast Listener

Discovery (MLD) Snooping Switches

# IPv6

RFC 1981 IPv6 Path MTU Discovery

RFC 2080 RIPna for IPv6

RFC 2081 RIPng Protocol Applicability Statement

RFC 2082 RIP-2 MD5

RFC 2460 IPv6 Specification

RFC 2464 Transmission of IPv6 over Ethernet Networks

RFC 2710 Multicast Listener Discovery (MLD) for IPv6

RFC 2925 Definitions of Managed Objects for Remote Ping, Traceroute, and Lookup Operations (Ping only)

RFC 2925 Remote Operations MIB (Ping only)

RFC 3019 MLDv1 MIB

RFC 3315 DHCPv6 (client and relay)

RFC 3484 Default Address Selection for IPv6

RFC 3513 IPv6 Addressing Architecture

RFC 3596 DNS Extension for IPv6

RFC 3810 MLDv2 for IPv6

RFC 4022 MIB for TCP

RFC 4113 MIB for UDP

RFC 4251 SSHv6 Architecture

RFC 4252 SSHv6 Authentication

RFC 4253 SSHv6 Transport Layer

RFC 4254 SSHv6 Connection

RFC 4291 IP Version 6 Addressing Architecture

RFC 4293 MIB for IP

# **Technical Specifications**

RFC 4419 Key Exchange for SSH

RFC 4443 ICMPv6

RFC 4541 IGMP & MLD Snooping Switch RFC 4861 IPv6 Neighbor Discovery

RFC 4862 IPv6 Stateless Address Auto-configuration RFC 5095 Deprecation of Type 0 Routing Headers in IPv6

RFC 6620 FCFS SAVI draft-ietf-savi-mix

MIBs IEEE 802.1ap (MSTP and STP MIB's only)

IEEE 8021-Bridge-MIB (2008) IEEE 8021-Q-Bridge-MIB (2008)

RFC 1155 Structure & ID of Mgmt Info for TCP/IP Internets

RFC 1156 (TCP/IP MIB)

RFC 1157 A Simple Network Management Protocol (SNMP)

RFC 1213 MIB II RFC 1493 Bridge MIB RFC 1724 RIPv2 MIB RFC 2021 RMONv2 MIB

RFC 2578 Structure of Management Information Version 2 (SMIv2)

RFC 2579 Textual Conventions for SMIv2 RFC 2580 Conformance Statements for SMIv2

RFC 2613 SMON MIB

RFC 2618 RADIUS Client MIB RFC 2620 RADIUS Accounting MIB RFC 2665 Ethernet-Like-MIB

RFC 2668 802.3 MAU MIB

RFC 2674 802.1p and IEEE 802.1Q Bridge MIB

RFC 2737 Entity MIB (Version 2)

RFC 2819 RMON MIB

RFC 2863 The Interfaces Group MIB

RFC 2925 Ping MIB

RFC 2932 IP (Multicast Routing MIB)

RFC 2933 IGMP MIB

RFC 3414 SNMP-User based-SM MIB RFC 3415 SNMP-View based-ACM MIB

RFC 3417 Simple Network Management Protocol (SNMP) over IEEE 802 Networks

RFC 3418 MIB for SNMPv3

RFC 4836 Managed Objects for 802.3 Medium Attachment Units (MAU)

#### **Network Management**

IEEE 802.1AB Link Layer Discovery Protocol (LLDP)

RFC 1155 Structure of Management Information

RFC 1157 SNMPv1

RFC 2021 Remote Network Monitoring Management Information Base Version 2 using SMIv2

RFC 2576 Coexistence between SNMP versions

RFC 2578 Structure of Management Information Version 2 (SMIv2)

RFC 2579 Textual Conventions for SMIv2 RFC 2580 Conformance Statements for SMIv2

RFC 2819 Four groups of RMON: 1 (statistics), 2 (history), 3 (alarm) and 9 (events)

RFC 2819 Remote Network Monitoring Management Information Base RFC 2856 Textual Conventions for Additional High Capacity Data Types

RFC 2925 Definitions of Managed Objects for Remote Ping, Traceroute, and Lookup Operations

RFC 3164 BSD syslog Protocol

RFC 3176 sFlow

RFC 3411 SNMP Management Frameworks

# **Technical Specifications**

RFC 3412 Message Processing and Dispatching for the Simple Network Management Protocol (SNMP)

RFC 3413 Simple Network Management Protocol (SNMP) Applications

RFC 3414 User-based Security Model (USM) for version 3 of the Simple Network Management Protocol (SNMPv3)

RFC 3415 SNMPv3 View-based Access Control Model VACM)

RFC 3415 View-based Access Control Model (VACM) for the Simple Network Management Protocol (SNMP)

RFC 3418 Management Information Base (MIB) for the Simple Network Management Protocol (SNMP)

RFC 5424 Syslog Protocol

ANSI/TIA-1057 LLDP Media Endpoint Discovery (LLDP-MED)

SNMPv1/v2c/v3

**XRMON** 

# QoS/CoS IEEE 802.1p (CoS)

RFC 2474 DiffServ Precedence, including 8 queues/port

RFC 2475 DiffServ Architecture

RFC 2597 DiffServ Assured Forwarding (AF) RFC 2598 DiffServ Expedited Forwarding (EF)

Ingress Rate Limiting

# Security IEEE 802.1X Port Based Network Access Control

RFC 1321 The MD5 Message-Digest Algorithm RFC 1334 PPP Authentication Protocols (PAP)

RFC 1492 An Access Control Protocol, Sometimes Called TACACS

RFC 1492 TACACS+

RFC 1994 PPP Challenge Handshake Authentication Protocol (CHAP)

RFC 2082 RIP-2 MD5 Authentication

RFC 2104 Keyed-Hashing for Message Authentication

RFC 2138 RADIUS Authentication RFC 2139 RADIUS Accounting

RFC 2246 Transport Laver Security (TLS)

RFC 2548 Microsoft Vendor-specific RADIUS Attributes

RFC 2618 RADIUS Authentication Client MIB RFC 2620 RADIUS Accounting Client MIB

RFC 2716 PPP EAP TLS Authentication Protocol

RFC 2818 HTTP Over TLS

RFC 2865 RADIUS (client only)

RFC 2865 RADIUS Authentication

RFC 2866 RADIUS Accounting

RFC 2867 RADIUS Accounting Modifications for Tunnel Protocol Support

RFC 2868 RADIUS Attributes for Tunnel Protocol Support

RFC 2869 RADIUS Extensions

RFC 2882 NAS Requirements: Extended RADIUS Practices

RFC 3162 RADIUS and IPv6

RFC 3576 Dynamic Authorization Extensions to RADIUS

RFC 3579 RADIUS Support For Extensible Authentication Protocol (EAP)

RFC 3580 IEEE 802.1X RADIUS

RFC 3580 IEEE 802.1X Remote Authentication Dial In User Service (RADIUS) Usage Guidelines

RFC 4576 RADIUS Attributes

Access Control Lists (ACLs)

draft-grant-tacacs-02 (TACACS)

Guest VLAN for 802.1X

# **Technical Specifications**

MAC Authentication MAC Lockdown MAC Lockout Port Security Secure Sockets Layer (SSL) SSHv2 Secure Shell Web Authentication

# **Accessories**

# **Aruba 2920 Switch Series accessories**

Madala	
Modules	10771 A
Aruba 2920 2-port 10GbE SFP+ Module	J9731A
Aruba 2920 2-port 10GBASE-T Module	J9732A
Aruba 2920 2-port Stacking Module	J9733A
Transceivers	
HPE X121 1G SFP LC SX Transceiver	J4858C
HPE X121 1G SFP LC LX Transceiver	J4859C
HPE X121 1G SFP LC LH Transceiver	J4860C
HPE X111 100M SFP LC FX Transceiver	J9054C
HPE X132 10G SFP+ LC SR Transceiver	J9150A
HPE X132 10G SFP+ LC LR Transceiver	J9151A
HPE X132 10G SFP+ LC LRM Transceiver	J9152A
HPE X132 10G SFP+ LC ER Transceiver	J9153A
HPE X242 10G SFP+ to SFP+ 1m Direct Attach Copper Cable	J9281B
HPE X242 10G SFP+ to SFP+ 3m Direct Attach Copper Cable	J9283B
HPE X242 10G SFP+ to SFP+ 7m Direct Attach Copper Cable	J9285B
HPE X242 40G QSFP+ to QSFP+ 1m Direct Attach Copper Cable	JH234A
HPE X242 40G QSFP+ to QSFP+ 3m Direct Attach Copper Cable	JH235A
HPE X242 40G QSFP+ to QSFP+ 5m Direct Attach Copper Cable	JH236A
Cables	
HPE LC to LC Multi-mode OM3 2-Fiber 0.5m 1-Pack Fiber Optic Cable	AJ833A
HPE LC to LC Multi-mode OM3 2-Fiber 1.0m 1-Pack Fiber Optic Cable	AJ834A
HPE LC to LC Multi-mode OM3 2-Fiber 2.0m 1-Pack Fiber Optic Cable	AJ835A
HPE LC to LC Multi-mode OM3 2-Fiber 5.0m 1-Pack Fiber Optic Cable	AJ836A
HPE LC to LC Multi-mode OM3 2-Fiber 15.0m 1-Pack Fiber Optic Cable	AJ837A
HPE LC to LC Multi-mode OM3 2-Fiber 30.0m 1-Pack Fiber Optic Cable	AJ838A
HPE LC to LC Multi-mode OM3 2-Fiber 50.0m 1-Pack Fiber Optic Cable	AJ839A
HPE Premier Flex LC/LC Multi-mode OM4 2 fiber 1m Cable	QK732A
HPE Premier Flex LC/LC Multi-mode OM4 2 fiber 2m Cable	QK733A
HPE Premier Flex LC/LC Multi-mode OM4 2 fiber 5m Cable	QK734A
HPE Premier Flex LC/LC Multi-mode OM4 2 fiber 15m Cable	QK735A
HPE Premier Flex LC/LC Multi-mode OM4 2 fiber 30m Cable	QK736A
HPE Premier Flex LC/LC Multi-mode OM4 2 fiber 50m Cable	QK737A
Aruba 2920/2930M 0.5m Stacking Cable	J9734A
Aruba 2920/2930M 1m Stacking Cable	J9735A
Aruba 2920/2930M 3m Stacking Cable	J9736A

# **Mounting Kit**

HPE X410 1U Universal 4-post Rackmount Kit

J9583A

# **Accessories**

# **Accessory Product Details**

**NOTE:** Details are not available for all accessories. The following specifications were available at the time of publication.

HPE LC to LC Multimode OM3 2-Fiber 0.5m 1-Pack Fiber Optic Cable (AJ833A)

# Cabling

**NOTES** 

# Cable type:

 $50/125~\mu m$  (core/cladding) diameter, multimode fiber optic, with effective modal bandwidth of 2000 MHz/km as detailed in TIA-492AAAC for distances of up to 300 m

# Maximum distance:

10Gbps Transfer Rate (Ethernet): 300m

Cable Specs: Tight buffered duplex fiber optic multimode OM3 50/125 um fiber optic cable and Ethernet assembly with LC duplex connectors on one end and LC duplex connectors on other end.

- Dimensions: Core diameter: 50 ± 3.0um Cladding diameter: 125
   ± 2.0um Coating diameter: 245 ± 10um
- Optical glass: Bandwidth: For LED sources: 1500/500 MHz-km @850/1300nm.
- Optical glass: Bandwidth: For Laser sources: 2000/500 MHz-km @850/1300nm. VCSEL Laser sources: 600 / 600 meters @850/1300nm for Gigabit Ethernet compliant links.
- CABLE: The cable is duplex zipcord graded index 50/125um multimode optical fiber and designed to work in both the 850 and 1300 nm wavelength windows.
- BULK CABLE & CABLE ASSEMBLY CONFIGURATION:
- Jacket Material: Riser Grade Low Smoke Zero Halogen thermoplastic.
- Jacket Color: Aqua for OM3 multimode per TIA 598
- Boot Color: White
- Insertion Loss: less than 0.5 dB @ 850 with LED source, 0.003 dB/M added for lengths > 30 meters.
- Maximum Cable attenuation: 3.0 dB/km @ 850 nm, 1.0 dB/Km @ 1310 nm @ 23°C as tested in accordance with EIA 455-46.
- Weight: Air Packed Weight: 1 LB Net Weight: 0.454Kg

**Services** 

Refer to the Hewlett Packard Enterprise website

at <a href="http://www.hpe.com/networking/services">http://www.hpe.com/networking/services</a> for details on the service-level descriptions and product numbers. For details about services and response times in your area, please contact your local Hewlett Packard Enterprise sales office.

HPE LC to LC Multimode OM3 2-Fiber 1.0m 1-Pack Fiber Optic Cable (AJ834A) Cabling Cable type:

 $50/125~\mu m$  (core/cladding) diameter, multimode fiber optic, with effective modal bandwidth of 2000 MHz/km as detailed in TIA-492AAAC for distances of up to 300 m

# Maximum distance:

10Gbps Transfer Rate (Ethernet): 300m

**Aruba 2920 Switch Series** QuickSpecs

# **Accessory Product Details**

#### **NOTES**

Cable Specs: Tight buffered duplex fiber optic multimode OM3 50/125 um fiber optic cable and Ethernet assembly with LC duplex connectors on one end and LC duplex connectors on other end.

- Dimensions: Core diameter: 50 ± 3.0um Cladding diameter: 125 ± 2.0um Coating diameter: 245 ± 10um
- Optical Glass Bandwidth: For LED sources: 1500/500 MHz-km @850/1300nm.
- Optical Glass: For Laser sources: 2000/500 MHz-km @850/1300nm. VCSEL Laser sources: Shall achieve 600 / 600 meters @850/1300nm for Gigabit Ethernet compliant links.
- CABLE: The cable is duplex zipcord graded index 50/125um multimode optical fiber. The cable is designed to work in both the 850 and 1300 nm wavelength windows.
- BULK CABLE & CABLE ASSEMBLY CONFIGURATION:
- Jacket Material: Riser Grade Low Smoke Zero Halogen thermoplastic.
- Jacket Color: Agua for OM3 multimode per TIA 598
- **Boot Color: White**
- Insertion Loss: less than 0.5 dB @ 850 with LED source, 0.003 dB/M added for lengths > 30 meters.
- Maximum Cable attenuation: 3.0 dB/km @ 850 nm, 1.0 dB/Km @ 1310 nm @ 23°C as tested in accordance with EIA 455-46.
- Weight: Air Packed Weight: 1 LB Net Weight: 0.454Kg

#### **Services**

Refer to the Hewlett Packard Enterprise website

at <a href="http://www.hpe.com/networking/services">http://www.hpe.com/networking/services</a> for details on the servicelevel descriptions and product numbers. For details about services and response times in your area, please contact your local Hewlett Packard Enterprise sales office.

HPE LC to LC Multi-Cabling mode OM3 2-Fiber 2.0m 1-Pack Fiber Optic Cable (AJ835A)

# Cable type:

 $50/125 \mu m$  (core/cladding) diameter, multimode fiber optic, with effective modal bandwidth of 2000 MHz/km as detailed in TIA-492AAAC for distances of up to 300 m;

# Maximum distance:

10Gbps Transfer Rate (Ethernet): 300m

Cable Specs: Tight buffered duplex fiber optic multimode OM3 50/125 um fiber optic cable and Ethernet assembly with LC duplex connectors on

one end and LC duplex connectors on other end.

- Dimensions: Core diameter: 50 ± 3.0um Cladding diameter: 125 ± 2.0um Coating diameter: 245 ± 10um
- Optical Glass Bandwidth: For LED sources: 1500/500 MHz-km @850/1300nm.
- Optical Glass: For Laser sources: 2000/500 MHz-km @850/1300nm. VCSEL Laser sources: Shall achieve 600 / 600 meters @850/1300nm for Gigabit Ethernet compliant links.
- CABLE: The cable is duplex zipcord graded index 50/125um multimode optical fiber. The cable is designed to work in both the 850 and 1300 nm wavelength windows.
- **BULK CABLE & CABLE ASSEMBLY CONFIGURATION:**

**NOTES** 

# **Accessory Product Details**

 Jacket Material: Riser Grade - Low Smoke Zero Halogen thermoplastic.

- Jacket Color: Aqua for OM3 multimode per TIA 598
- Boot Color: White
- Insertion Loss: less than 0.5 dB @ 850 with LED source, 0.003 dB/M added for lengths > 30 meters.
- Maximum Cable attenuation: 3.0 dB/km @ 850 nm, 1.0 dB/Km @ 1310 nm @ 23°C as tested in accordance with EIA 455-46.
- Weight: Air Packed Weight: 1 LB Net Weight: 0.454Kg

#### **Services**

Refer to the Hewlett Packard Enterprise website

at <a href="http://www.hpe.com/networking/services">http://www.hpe.com/networking/services</a> for details on the service-level descriptions and product numbers. For details about services and response times in your area, please contact your local Hewlett Packard Enterprise sales office.

HPE LC to LC Multimode OM3 2-Fiber 5.0m 1-Pack Fiber Optic Cable (AJ836A)

# Cabling

# Cable type:

 $50/125~\mu m$  core/cladding) diameter, multimode fiber optic, with effective modal bandwidth of 2000 MHz/km as detailed in TIA-492AAAC for distances of up to 300 m;

#### Maximum distance:

10Gbps Transfer Rate (Ethernet): 300m

**NOTES** 

Cable Specs: This specification defines the detail requirements for a tight buffered duplex fiber optic multimode OM3 50/125 um fiber optic cable and Ethernet assembly with LC duplex connectors on one end and LC duplex connectors on other end.

- Dimensions: Core diameter: 50 ± 3.0um Cladding diameter: 125 ± 2.0um Coating diameter: 245 ± 10um
- Optical Glass Bandwidth: For LED sources: 1500/500 MHz-km @850/1300nm.
- Optical Glass: For Laser sources: 2000/500 MHz-km @850/1300nm. VCSEL Laser sources: Shall achieve 600 / 600 meters @850/1300nm for Gigabit Ethernet compliant links.
- CABLE: The cable is duplex zipcord graded index 50/125um multimode optical fiber. The cable is designed to work in both the 850 and 1300 nm wavelength windows.
- BULK CABLE & CABLE ASSEMBLY CONFIGURATION:
- Jacket Material: Riser Grade Low Smoke Zero Halogen thermoplastic.
- Jacket Color: Aqua for OM3 multimode per TIA 598
- Boot Color: White
- Insertion Loss: less than 0.5 dB @ 850 with LED source, 0.003 dB/M added for lengths > 30 meters.
- Maximum Cable attenuation: 3.0 dB/km @ 850 nm, 1.0 dB/Km @ 1310 nm @ 23°C as tested in accordance with EIA 455-46.
- Weight: Air Packed Weight: 1 LB Net Weight: 0.454Kg

# Services

Refer to the Hewlett Packard Enterprise website

at <a href="http://www.hpe.com/networking/services">http://www.hpe.com/networking/services</a> for details on the service-level descriptions and product numbers. For details about services and

# **Accessory Product Details**

response times in your area, please contact your local Hewlett Packard Enterprise sales office.

HPE LC to LC Multimode OM3 2-Fiber 15.0m 1-Pack Fiber Optic Cable (AJ837A)

#### Cabling

#### Cable type:

 $50/125~\mu m$  (core/cladding) diameter, multimode fiber optic, with effective modal bandwidth of 2000 MHz/km as detailed in TIA-492AAAC for distances of up to 300 m;

#### Maximum distance:

10Gbps Transfer Rate (Ethernet): 300m

**NOTES** 

Cable Specs: Tight buffered duplex fiber optic multimode OM3 50/125 um fiber optic cable and Ethernet assembly with LC duplex connectors on one end and LC duplex connectors on other end.

- Dimensions: Core diameter: 50 ± 3.0um Cladding diameter: 125
   ± 2.0um Coating diameter: 245 ± 10um
- Optical Glass Bandwidth: For LED sources: 1500/500 MHz-km @850/1300nm.
- Optical Glass: For Laser sources: 2000/500 MHz-km @850/1300nm. VCSEL Laser sources: Shall achieve 600 / 600 meters @850/1300nm for Gigabit Ethernet compliant links.
- CABLE: The cable is duplex zipcord graded index 50/125um multimode optical fiber. The cable is designed to work in both the 850 and 1300 nm wavelength windows.
- BULK CABLE & CABLE ASSEMBLY CONFIGURATION:
- Jacket Material: Riser Grade Low Smoke Zero Halogen thermoplastic.
- Jacket Color: Aqua for OM3 multimode per TIA 598
- Boot Color: White
- Insertion Loss: less than 0.5 dB @ 850 with LED source, 0.003 dB/M added for lengths > 30 meters.
- Maximum Cable attenuation: 3.0 dB/km @ 850 nm, 1.0 dB/Km @ 1310 nm @ 23°C as tested in accordance with EIA 455-46.
- Weight: Air Packed Weight: 1 LB Net Weight: 0.454Kg

**Services** 

Refer to the Hewlett Packard Enterprise website

at <a href="http://www.hpe.com/networking/services">http://www.hpe.com/networking/services</a> for details on the service-level descriptions and product numbers. For details about services and response times in your area, please contact your local Hewlett Packard Enterprise sales office.

HPE LC to LC Multimode OM3 2-Fiber 30.0m 1-Pack Fiber Optic Cable (AJ838A) Cabling

# Cable type:

 $50/125~\mu m$  (core/cladding) diameter, multimode fiber optic, with effective modal bandwidth of 2000 MHz/km as detailed in TIA-492AAAC for distances of up to 300 m;

# Maximum distance:

10Gbps Transfer Rate (Ethernet): 300m

**NOTES** 

Cable Specs: Tight buffered duplex fiber optic multimode OM3 50/125 um fiber optic cable and Ethernet assembly with LC duplex connectors on one end and LC duplex connectors on other end.

**Aruba 2920 Switch Series** QuickSpecs

# Accessory Product Details

Dimensions: Core diameter: 50 ± 3.0um Cladding diameter: 125 ± 2.0um Coating diameter: 245 ± 10um

- Optical Glass Bandwidth: For LED sources: 1500/500 MHz-km @850/1300nm.
- Optical Glass: For Laser sources: 2000/500 MHz-km @850/1300nm. VCSEL Laser sources: Shall achieve 600 / 600 meters @850/1300nm for Gigabit Ethernet compliant links.
- CABLE: The cable is duplex zipcord graded index 50/125um multimode optical fiber. The cable is designed to work in both the 850 and 1300 nm wavelength windows.
- **BULK CABLE & CABLE ASSEMBLY CONFIGURATION:**
- Jacket Material: Riser Grade Low Smoke Zero Halogen thermoplastic.
- Jacket Color: Aqua for OM3 multimode per TIA 598
- **Boot Color: White**
- Insertion Loss: less than 0.5 dB @ 850 with LED source, 0.003 dB/M added for lengths > 30 meters.
- Maximum Cable attenuation: 3.0 dB/km @ 850 nm, 1.0 dB/Km @ 1310 nm @ 23°C as tested in accordance with EIA 455-46.
- Weight: Air Packed Weight: 1 LB Net Weight: 0.454Kg

#### **Services**

Refer to the Hewlett Packard Enterprise website

at http://www.hpe.com/networking/services for details on the servicelevel descriptions and product numbers. For details about services and response times in your area, please contact your local Hewlett Packard Enterprise sales office.

HPE LC to LC Multimode OM3 2-Fiber 50.0m 1-Pack Fiber Optic Cable (AJ839A)

# Cabling

 $50/125 \mu m$  (core/cladding) diameter, multimode fiber optic, with effective modal bandwidth of 2000 MHz/km as detailed in TIA-492AAAC for

distances of up to 300 m;

# Maximum distance:

Cable type:

10Gbps Transfer Rate (Ethernet): 300m

Cable Specs: Tight buffered duplex fiber optic multimode OM3 50/125 um fiber optic cable and Ethernet assembly with LC duplex connectors on one end and LC duplex connectors on other end.

- Dimensions: Core diameter: 50 ± 3.0um Cladding diameter: 125 ± 2.0um Coating diameter: 245 ± 10um
- Optical Glass Bandwidth: For LED sources: 1500/500 MHz-km @850/1300nm.
- Optical Glass: For Laser sources: 2000/500 MHz-km @850/1300nm. VCSEL Laser sources: Shall achieve 600 / 600 meters @850/1300nm for Gigabit Ethernet compliant links.
- CABLE: The cable is duplex zipcord graded index 50/125um multimode optical fiber. The cable is designed to work in both the 850 and 1300 nm wavelength windows.
- BULK CABLE & CABLE ASSEMBLY CONFIGURATION:
- Jacket Material: Riser Grade Low Smoke Zero Halogen thermoplastic.
- Jacket Color: Aqua for OM3 multimode per TIA 598
- **Boot Color: White**

# **NOTES**

**Aruba 2920 Switch Series** QuickSpecs

# **Accessory Product Details**

- Insertion Loss: less than 0.5 dB @ 850 with LED source, 0.003 dB/M added for lengths > 30 meters.
- Maximum Cable attenuation: 3.0 dB/km @ 850 nm, 1.0 dB/Km @ 1310 nm @ 23°C as tested in accordance with EIA 455-46.
- Weight: Air Packed Weight: 1 LB Net Weight: 0.454Kg

#### **Services**

Refer to the Hewlett Packard Enterprise website

at <a href="http://www.hpe.com/networking/services">http://www.hpe.com/networking/services</a> for details on the servicelevel descriptions and product numbers. For details about services and response times in your area, please contact your local Hewlett Packard Enterprise sales office.

# **HPE Premier Flex LC/LC NOTES** Multi-mode OM4 2 fiber 1m Cable (QK732A)

Cable Specs: Graded-index, "bendable" fiber optic multimode OM3+ 50/125um duplex cable and Ethernet assembly with LC duplex connectors on each end.

- Core Diameter: 50um ±3um, Cladding diameter: 125um ±2um; Coating diameter: 245 ± 10um
- Bandwidth: 3000 MHz-km @ 850nm (Laser)
- Jacket Color: Blue
- Jacket Material: Riser Grade Low Smoke Zero Halogen (LSZH) thermoplastic
- Boot Color: White
- Outer Jacket Print: HPE PremierFlex OM3+ Fiber Optic Cable, 50/125um, Type OFNR (UL), LSZH, cUL, OFN FT4, ROHS. Cable also has a longitudinal white stripe that runs the entire length of the cable.
- Insertion Loss: Less than 0.5dB @ 850nm with LED source, 0.003dB/m added for lengths > 30m
- Maximum Cable Attenuation: 3.0 dB/km @ 850nm, 1.0 dB/km @ 1310nm @ 23°C as tested in accordance with EIA 455-45

#### **Services**

Refer to the Hewlett Packard Enterprise website

at http://www.hpe.com/networking/services for details on the servicelevel descriptions and product numbers. For details about services and response times in your area, please contact your local Hewlett Packard Enterprise sales office.

# Multi-mode OM4 2 fiber 2m Cable (QK733A)

Cable Specs: Graded-index, "bendable" fiber optic multimode OM3+ 50/125um duplex cable and Ethernet assembly with LC duplex connectors on each end.

- Core diameter: 50um ±3um, Cladding diameter: 125um ±2um; Coating diameter: 245 ± 10um
- Bandwidth: 3000 MHz-km @ 850nm (Laser)
- Jacket Color: Blue
- Jacket Material: Riser Grade Low Smoke Zero Halogen (LSZH) thermoplastic
- Boot Color: White
- Outer Jacket Print: HPE PremierFlex OM3+ Fiber Optic Cable, 50/125um, Type OFNR (UL), LSZH, cUL, OFN FT4, ROHS. Cable also has a longitudinal white stripe that runs the entire length of the cable.
- Insertion Loss: Less than 0.5dB @ 850nm with LED source, 0.003dB/m added for lengths > 30m

**HPE Premier Flex LC/LC NOTES** 

# **Accessory Product Details**

#### **Services**

 Maximum Cable Attenuation: 3.0 dB/km @ 850nm, 1.0 dB/km @ 1310nm @ 23°C as tested in accordance with EIA 455-45

Refer to the Hewlett Packard Enterprise website

at <a href="http://www.hpe.com/networking/services">http://www.hpe.com/networking/services</a> for details on the service-level descriptions and product numbers. For details about services and response times in your area, please contact your local Hewlett Packard Enterprise sales office.

# HPE Premier Flex LC/LC NOTES Multi-mode OM4 2 fiber 5m Cable (QK734A)

Cable Specs: Graded-index, "bendable" fiber optic multimode OM3+50/125um duplex cable and Ethernet assembly with LC duplex connectors on each end.

- Core diameter: 50um ±3um, Cladding diameter: 125um ±2um; Coating diameter: 245 ± 10um
- Bandwidth: 3000 MHz-km @ 850nm (Laser)
- Jacket Color: Blue
- Jacket Material: Riser Grade Low Smoke Zero Halogen (LSZH) thermoplastic
- Boot Color: White
- Outer Jacket Print: HPE PremierFlex OM3+ Fiber Optic Cable, 50/125um, Type OFNR (UL), LSZH, cUL, OFN FT4, ROHS. Cable also has a longitudinal white stripe that runs the entire length of the cable.
- $\bullet$  Insertion Loss: Less than 0.5dB @ 850nm with LED source, 0.003dB/m added for lengths >30m
- Maximum Cable Attenuation: 3.0 dB/km @ 850nm, 1.0 dB/km @ 1310nm @ 23°C as tested in accordance with EIA 455-45

#### **Services**

Refer to the Hewlett Packard Enterprise website

at <a href="http://www.hpe.com/networking/services">http://www.hpe.com/networking/services</a> for details on the service-level descriptions and product numbers. For details about services and response times in your area, please contact your local Hewlett Packard Enterprise sales office.

# HPE Premier Flex LC/LC NOTES Multi-mode OM4 2 fiber 15m Cable (QK735A)

Cable Specs: Graded-index, "bendable" fiber optic multimode OM3+50/125um duplex cable and Ethernet assembly with LC duplex connectors on each end.

- Core diameter: 50um ±3um, Cladding diameter: 125um ±2um; Coating diameter: 245 ± 10um
- Bandwidth: 3000 MHz-km @ 850nm (Laser)
- Jacket Color: Blue
- Jacket Material: Riser Grade Low Smoke Zero Halogen (LSZH) thermoplastic
- Boot Color: White
- Outer Jacket Print: HPE PremierFlex OM3+ Fiber Optic Cable, 50/125um, Type OFNR (UL), LSZH, cUL, OFN FT4, ROHS. Cable also has a longitudinal white stripe that runs the entire length of the cable.
- $\bullet$  Insertion Loss: Less than 0.5dB @ 850nm with LED source, 0.003dB/m added for lengths >30m
- Maximum Cable Attenuation: 3.0 dB/km @ 850nm, 1.0 dB/km @ 1310nm @ 23°C as tested in accordance with EIA 455-45

#### **Services**

Refer to the Hewlett Packard Enterprise website

at <a href="http://www.hpe.com/networking/services">http://www.hpe.com/networking/services</a> for details on the service-level descriptions and product numbers. For details about services and

# **Accessory Product Details**

response times in your area, please contact your local Hewlett Packard Enterprise sales office.

# HPE Premier Flex LC/LC NOTES Multi-mode OM4 2 fiber 30m Cable (QK736A)

Cable Specs: Graded-index, "bendable" fiber optic multimode OM3+50/125um duplex cable and Ethernet assembly with LC duplex connectors on each end.

- Core diameter: 50um ±3um, Cladding diameter: 125um ±2um; Coating diameter: 245 ± 10um
- Bandwidth: 3000 MHz-km @ 850nm (Laser)
- Jacket Color: Blue
- Jacket Material: Riser Grade Low Smoke Zero Halogen (LSZH) thermoplastic
- Boot Color: White
- Outer Jacket Print: HPE PremierFlex OM3+ Fiber Optic Cable, 50/125um, Type OFNR (UL), LSZH, cUL, OFN FT4, ROHS. Cable also has a longitudinal white stripe that runs the entire length of the cable.
- $\bullet$  Insertion Loss: Less than 0.5dB @ 850nm with LED source, 0.003dB/m added for lengths >30m
- Maximum Cable Attenuation: 3.0 dB/km @ 850nm, 1.0 dB/km @ 1310nm @ 23°C as tested in accordance with EIA 455-45

#### **Services**

Refer to the Hewlett Packard Enterprise website

at <a href="http://www.hpe.com/networking/services">http://www.hpe.com/networking/services</a> for details on the service-level descriptions and product numbers. For details about services and response times in your area, please contact your local Hewlett Packard Enterprise sales office.

# HPE Premier Flex LC/LC NOTES Multi-mode OM4 2 fiber 50m Cable (QK737A)

Cable Specs: Graded-index, "bendable" fiber optic multimode OM3+50/125um duplex cable and Ethernet assembly with LC duplex connectors on each end.

- Core diameter: 50um ±3um, Cladding diameter: 125um ±2um; Coating diameter: 245 ± 10um
- Bandwidth: 3000 MHz-km @ 850nm (Laser)
- Jacket Color: Blue
- Jacket Material: Riser Grade Low Smoke Zero Halogen (LSZH) thermoplastic
- Boot Color: White
- Outer Jacket Print: HPE PremierFlex OM3+ Fiber Optic Cable, 50/125um, Type OFNR (UL), LSZH, cUL, OFN FT4, ROHS. Cable also has a longitudinal white stripe that runs the entire length of the cable.
- $\bullet$  Insertion Loss: Less than 0.5dB @ 850nm with LED source, 0.003dB/m added for lengths >30m
- Maximum Cable Attenuation: 3.0 dB/km @ 850nm, 1.0 dB/km @ 1310nm @ 23°C as tested in accordance with EIA 455-45

#### Services

Refer to the Hewlett Packard Enterprise website

at <a href="http://www.hpe.com/networking/services">http://www.hpe.com/networking/services</a> for details on the service-level descriptions and product numbers. For details about services and response times in your area, please contact your local Hewlett Packard Enterprise sales office.

#### **NOTES**

The rack mounting kit supports the 1U, full width switches in the following switch series and the power supply: V1810 Series, E2510

# **Accessory Product Details**

**HPE X410 1U Universal** 4-post Rackmount Kit

(J9583A)

Series, E2520 Series, E2610 Series, E2810 Series, E2910 Series, E3500 Series, and the E620 Power Supply

This universal rack mounting kit is design to fit the following racks: HPE 10K 10642, HPE 10K 10842, Panduit CN, Panduit CS, Wrightline Vantage S2, APC Netshelter 600mm, and APC Netshelter 800mm. It may

well fit many other brands and models too.

Refer to the Hewlett Packard Enterprise website **Services** 

> at <a href="http://www.hpe.com/networking/services">http://www.hpe.com/networking/services</a> for details on the servicelevel descriptions and product numbers. For details about services and response times in your area, please contact your local Hewlett Packard

# **Summary of Changes**

Date	Version History	Action	Description of Change
01-Oct-2018	Version 28	Changed	Recommended and Extended markings removed from the
	) / 27	Characa	document.
04-Sep-2018	Version 27	Changed	QuickSpecs updated with the current Recommended-
			Extended Options
08-Jan-2018	Version 26	Changed	Updates made on Key Features, Features and Benefits,
			Configuration and Technical Specifications
03-Apr-2017	Version 25	Changed	Configuration section updated
07-Nov-2016	Version 24	Changed	Product overview, Features and Benefits, Accessories updated
01-Aug-2016	Version 23	Changed	Adding #AC3 Option on Configuration Section
17-June-2016	Version 22	Changed	Product descriptions updated.
06-June-2016	Version 21	Changed	Overview, Features and Benefits, Technical Specifications and
	7 6161611 22	a.i.a.i.gea	Accessories updated.
			SKU descriptions updated.
18-Mar-2016	Version 20	Changed	Changes made on Configuration section
29-Jan-2016	Version 19	Changed	Version updated to fix Product Bulletin format issues.
15-Jan-2016	Version 18	Changed	Minor edits on Technical Specifications
08-Jan-2016	Version 17	Changed	URLs updated
17-Dec-2015	Version 16	Removed	Smart Buy SKUs removed from Accessories
01-Dec-2015	Version 15	Changed	QuickSpecs name changed to Aruba 2920 Switch Series
01-Dec-2013	VEISION IS	Changed	Product overview, Features and benefits, Technical
			Specifications and Accessories updated
01-Dec-2014	Version 14	Added	Accessories section added
	VEISION 14	Changed	Overview and Technical Specifications sections updated
09-Oct-2014 15-Apr-2014	Version 13	Removed	
	version 13	Removed	Removed SKUs J9438A, J9440A and J9439A from
	Version 12	Removed	Accessory Product Details  HPE X121 1G SFP RJ45 T Transceiver was removed from
	version 12	Removed	
17 Fab 2017	\/a-rai-a-a-10	Clarananal	Configuration.
17-Feb-2014	Version 10	Changed	SFP+ Transceivers were revised.
12-Nov-2013	Version 9	Changed	Build to Order, Rack Level Integration CTO Models, Internal
			Power Supplies, Cables, and Switch Enclosure Options were
70.0 2017	Manaiana O	Characa	revised.
30-Sep-2013	Version 8	Changed	Configuration was reorganized
18-Sep-2013	Version 7	Changed	Product overview and Features and benefits were revised HPE 2920-48G-PoE+ 740W Switch was added
19-Aug-2013	Version 6	Changed	Configuration was revised
			Overview images were added
10-Jun-2013	Version 5	Added	OM4 cables were added.
25-Mar-2013	Version 4	Removed	Removed the entire Accessories Section.
		Added	Configuration: Multi-Mode Cables and Stacking Cables to the
			Cables section.
		Changed	Configuration: Updated section with Build to Order and
		<i>J</i> = 1	several notes and not references
05-Mar-2013	Version 3	Changed	Updated the Accessories section, removing unsupported RPS.
27-Feb-2013	Version 2	Changed	Updated the formatting of the new Configuration section.
19-Feb-2013	Version 1	Created	Document creation
T / 100 2010	* C. O. O. I. ±	Cicaica	2 ccacm creamon

# **Summary of Changes**





© Copyright 2018 Hewlett Packard Enterprise Development LP. The information contained herein is subject to change without notice. The only warranties for Hewlett Packard Enterprise products and services are set forth in the express warranty statements accompanying such products and services. Nothing herein should be construed as constituting an additional warranty. Hewlett Packard Enterprise shall not be liable for technical or editorial errors or omissions contained herein.

To learn more, visit: http://www.hpe.com/networking

c04111401 - 14499 - Worldwide - V28 - 1-October-2018